

Lane County

Tax Distribution Detail

For June 1 - 15, 2019

Funds Distributed on June 27, 2019





To all Lane County Taxing Districts:

Below is a summary, and detailed documents, showing the amount paid to your district either by LGP deposit or by ACH on June 27, 2019, for county school funds and taxes collected June 1 through June 15, 2019.

The summary sheets are in alphabetical order however you may notice we have combined information for those of you who collect for multiple districts.

To find your detailed Fund Revenue Distribution sheet(s), please do a search (Ctrl+F) for your specific identifying fund-code located to the left of your district name. If you need to search for multiple districts, utilize Adobe's prior screen navigation keyboard shortcut (Alt + Left Arrow) which acts as a browser "back" button.

These reports are also available on our website at https://lanecounty.org/cms/One.aspx?portalId=3585881&pageId=4082568.

If you have any questions please contact Andrew Bemiller at andrew.bemiller@co.lane.or.us or Crystal Nevins at crystal.nevins@co.lane.or.us.

^{*}Please note: Since early 2017, Lane County has posted all tax distribution reports online. Please note that Lane County will no longer be providing year end summary reports. All distribution information will be available at our website anytime. Please contact us if you need any assistance navigating to our website or obtaining your districts detailed information.



Fund-Code	<u>District Name</u>	Tax Distribution	CG UR Taxes	County School Funds (Annual)	<u>Total</u>
45-4114	Alsea School District 7J	16.18	-	-	16.18
60-6004	Bailey Spencer Rural Fire Protection District	228.63	-	-	228.63
45-4052	Bethel School District 52	27,149.00	-	401,009.26	428,158.26
47-4521	Bethel School District 52 Bond	7,827.43	-	-	7,827.43
45-4090	Blachly School District	499.60	-	16,097.20	16,596.80
67-6705	Blue River Water District	36.61	-	-	36.61
50-5005	City of Coburg	1,143.09	-	-	1,143.09
50-5006	Coburg Urban Renewal	630.22	-	-	630.22
50-5010	City of Cottage Grove	7,701.09	0.05	-	7,701.14
50-5015	City of Creswell	1,654.02	-	-	1,654.02
50-5030	City of Eugene	201,427.90	-	-	201,427.90
50-5031	Eugene Urban Renewal Downtown	4,054.89	-	-	4,054.89
50-5033	Eugene Urban Renewal Riverfront	3,764.16	-	-	3,764.16
50-5038	Eugene TD93-06	(0.01)	-	-	(0.01)
50-5035	City of Florence	4,496.51	-	-	4,496.51
50-5040	City of Junction City	4,349.35	-	-	4,349.35
50-5045	City of Lowell	237.38	-	-	237.38
50-5050	City of Oakridge	1,729.59	-	-	1,729.59
50-5055	City of Springfield	51,562.15	-	-	51,562.15
50-5057	Glenwood Urban Renewal Dist.	1,646.55	-	-	1,646.55
50-5056	Springfield Downtown UR	1,146.21	-	-	1,146.21
81-8101	Lane County Metropolitan WW Ser District	(0.73)	-	-	(0.73)
50-5060	City of Veneta	2,635.62	-	-	2,635.62
50-5065	City of Westfir	211.21	-	-	211.21
60-6008	Coburg Rural Fire Protection District	999.22	-	-	999.22
62-6008	Coburg RFPD - Bond	22.17	-	-	22.17
45-4040	Creswell School District 40	8,506.14	-	88,791.75	97,297.89
67-6707	Creswell Water Control District	1.43	-	-	1.43
45-4066	Crow-Applegate-Lorane School District 66	2,751.49	-	16,678.69	19,430.18
05-0000	Lane Education Service District	12,057.71	-	-	12,057.71
45-4071	Lowell School District 71	2,251.71	-	69,658.33	71,910.04
45-4079	Marcola School District 79J	2,084.77	-	22,999.31	25,084.08
68-9010	Dearborn Island Water Control	8.79	-	-	8.79
60-6020	Dexter Rural Fire Protection District	575.98	-	-	575.98
74-0000	Dexter Sanitary Dist.	15.66	-	-	15.66
60-6028	Eugene Rural Fire Protection District	627.62	-	-	627.62
45-4004	Eugene School District 4J	186,338.40	-	1,238,254.28	1,424,592.68



Fund-Code		Tax Distribution	CG UR Taxes	County School Funds (Annual)	<u>Total</u>
69-6925	Fern Ridge Library District	1,090.95	-	-	1,090.95
45-4028	Fern Ridge School District 28J	10,612.33	-	105,716.91	116,329.24
68-6830	Fertile District Improvement	2.57	-	-	2.57
67-6710	Glenwood Water District	302.60	-	-	302.60
60-6032	Goshen Rural Fire Protection District	1,097.51	-	-	1,097.51
60-6048	Pleasant Hill Rural Fire Protection District	645.80	-	-	645.80
45-4155	Harrisburg School District 7	382.44	-	1,690.15	2,072.59
45-4055	Harrisburg School District/Wyatt	(0.03)	-	-	(0.03)
60-6034	Hazeldell Fire District	257.24	-	-	257.24
67-6715	Heceta Water District	8.55	-	-	8.55
60-6036	Junction City Rural Fire Protection District	2,143.24	-	-	2,143.24
45-4069	Junction City School District 69	11,413.56	-	119,360.33	130,773.89
68-6835	Junction City Water Control District	444.49	-	-	444.49
68-6836	Junction City Water Control District-SPECIAL	62.28	-	-	62.28
60-6039	Lake Creek Rural Fire Protection District	192.85	-	-	192.85
48-4180	Lane Community College	45,893.89	-	-	45,893.89
24-1789	LANE COUNTY General Fund	70,029.04	0.01		70,029.05
24-1900	LANE COUNTY General Fund (Late file penalty)	552.82	-		552.82
290-170	Lane County Local Option	27,280.49	-		27,280.49
36-1706 56-0001	Lane County General Obligation Bonds CAFR Interest Tier 1&2	(5.28) 32,878.15	<u>-</u>		(5.28)
24-0109	Lane County Misc Fees	(55,506.73)	-		(55,506.73)
242-576	Lane County Ext Svc Local Option - OSU	779.99	-	-	779.99
60-6040	Lane Fire Authority	7,104.43	-	-	7,104.43
60-6030	Lane County Fire District #1	478.78	-	-	478.78
69-6950	Lane Library District	688.61	-	-	688.61
45-4143	Lincoln County School District 143	409.96	-	-	409.96
45-4165	Lincoln County School District 165	(0.01)	-	-	(0.01)
45-4170	Linn-Benton-Lincoln ESD	49.12	-	-	49.12
60-6042	Lorane Rural Fire Protection District	178.52	-	-	178.52
60-6044	Lowell Rural Fire Protection District	783.81	-	-	783.81
57-0000	Manufactured Structure Ombudsman Fee	77.76	-	-	77.76
60-6060	Mapleton Fire Department	164.33	-	-	164.33
45-4032	Mapleton School District 32	1,394.28	-	10,402.66	11,796.94
67-6725	Marcola Water District	19.42	-	-	19.42
60-6072	McKenzie Fire & Rescue	2,392.68	-	<u>-</u>	2,392.68
62-6072	McKenzie RFPD - Bond	(0.01)	-	-	(0.01)
67-6727	McKenzie Palisades Water Supply Corp	10.36	-	-	10.36
45-4068	McKenzie School District 68	3,171.76	-	14,452.54	17,624.30
60-6045	Mohawk Valley Rural Fire Protection District	1,231.70	-	-	1,231.70
60-6046	Monroe Rural Fire Protection District	51.01	-	-	51.01
45-4102	Monroe School District 1J	145.74	-	79.21	224.95
.5 .102		110.74		17.21	221.73



Fund-Code	District Name	Tax Distribution	CG UR Taxes	County School Funds (Annual)	Total
64-0000	Noti Lighting	0.61	-	-	0.61
45-4076	Oakridge School District 76	2,570.15	-	39,820.77	42,390.92
55-0000	Oregon Dept. of Forestry	445.68	-	-	445.68
55-0001	Oregon Dept. of Forestry	527.14	-	-	527.14
55-0002	Oregon Dept. of Forestry	698.06	-	-	698.06
55-0003	Oregon Dept. of Forestry	914.24	-	-	914.24
45-4001	Pleasant Hill School District 1	7,162.39	-	72,537.11	79,699.50
75-0000	Port of Siuslaw	519.60	-	-	519.60
67-6735	Rainbow Water & Fire District	2,401.85	-	-	2,401.85
70-7010	River Road Park & Rec District	3,140.76	-	-	3,140.76
68-6845	River Road Water Control Subdistrict 1	21.68	-	-	21.68
67-6740	River Road Water District	1,639.67	-	-	1,639.67
60-6052	Santa Clara Rural Fire Protection District	1,720.49	-	-	1,720.49
67-6900	Shangri La Water District	87.83	-	-	87.83
69-6975	Siuslaw Public Library District	1,596.44	-	-	1,596.44
60-6056	Siuslaw Rural Fire Protection District	3,184.82	-	-	3,184.82
45-4097	Siuslaw School District 97J	16,819.09	-	96,451.30	113,270.39
60-6065	South Lane Co. Fire & Rescue	5,823.76	0.01	-	5,823.77
60-6064	South Lane Co. Fire Protection District	(0.05)	-	-	(0.05)
45-4045	South Lane School District 45J	16,409.88	0.06	196,483.13	212,893.07
45-4019	Springfield School District 19	55,183.64	-	767,968.07	823,151.71
60-6068	Swisshome Deadwood Rural Fire Protection District	96.88	-	-	96.88
60-6075	Upper McKenzie Rural Fire Protection District	387.49	-	-	387.49
50-5043	Urban Renewal-City of Florence	808.93	-	-	808.93
50-5061	Veneta Urban Renewal Agency	1,178.90	-	-	1,178.90
65-0000	Western Lane Ambulance District	2,501.91	-	-	2,501.91
60-6080	Willakenzie Rural Fire Protection District	936.65	-	-	936.65
70-7020	Willamalane Park & Rec District	18,608.92	-	-	18,608.92
60-6084	Zumwalt Rural Fire Protection District	525.47	-	-	525.47
Total Including CG UR Tax Total Scheduled Tax Distribution		855,211.62 0.13 855,211.75	0.13	3,278,451.00	4,133,662.75

Amount to be Distributed	Current Pay Period		\$	0.13		
	No Row River Urbar	Renewal				
City of Cottage Grove Urba	n Banawal Distribution					
City of Cottage Grove Orba	n Renewal Distribution	Dorsont of		A		
Taxing District		Percent of Total		Amount Distributed		
Lane County Lane County Bond	24-1789	7.7604103% 0.9488338%	\$	0.01		
City of Cottage Grove	50-5010	37.6645500%		0.05		
Lane Community College LCC Bond	48-4180	3.7800708% 1.5868848%	'	-		
Lane ESD	05-0000	1.3628038%		-		
South Lane School Dist. South Lane SD Bond	45-4045	29.0218586% 11.5642936%	1	0.04 0.02		
South Lane RFPD	60-6065	6.3102943%		0.01		
			\$	0.13		
Any amount collected for the Row River Urban Renewal that pertains to your district						
Has been added to the Fund	Revenue Distribution for yo	our LGP or Bank	Deposit Total	l		

Disbursement of County School Funds June 17, 2019

LGIP#	District	Amount
4498	Bethel 52	401,009.26
4421	Blachly 90	16,097.20
4182	Creswell 40	88,791.75
4293	Crow 66	16,678.69
4269	Eugene 4J	1,238,254.28
4252	Fern Ridge 28J	105,716.91
4280	Junction City 69	119,360.33
4221	Lowell 71	69,658.33
4242	Mapleton 32	10,402.66
4507	Marcola 79J	22,999.31
4294	McKenzie 68	14,452.54
4296	Oakridge 76	39,820.77
4302	Pleasant Hill	72,537.11
4227	Siuslaw 97J	96,451.30
4241	South Lane 45J	196,483.13
4095	Springfield 19	767,968.07
4357	Monroe	79.21
5690	Harrisburg	1,690.15

Total **3,278,451.00**



District	Fund	Account	Description	Year	Period Revenue
LANE C	OUNTY				
	24-1789	LANE COUNTY			
		24-1789-27101	Revenue	2018	\$53,006.00
				2017	\$6,442.66
				2016	\$3,375.10
				2015	\$3,157.60
				2014	\$6.73
				2013	(\$38.60)
				2012	\$5.06
				2011	\$13.74
				2008	\$0.93
				2007	\$0.60
				2005	\$1.28
				2002	\$2.06
				2001 1994	\$0.47 (\$4.83)
				1994	(\$4.83) (\$1.20)
		24-1789-27102	Interest Revenue	2018	\$1,438.40
		24-1709-27102	interest Revenue	2017	\$1,438.40 \$1,033.28
				2017	\$1,002.52
				2015	\$1,213.41
				2014	\$28.51
				2013	\$6.85
				2012	\$3.77
				2011	\$11.83
				2008	\$1.09
				2007	\$0.76
				2005	\$1.96
				2002	\$3.88
				2001	\$0.90
		24-1789-27103	Refund Interest Revenue	2019	(\$685.72)
				Fund Total:	\$70,029.04
	24-1900				
		24-1900-27101	Revenue	2018	\$429.61
				2017	\$45.75
				2016	\$25.26
				2015	\$21.84
				2014	\$0.05
				2013	(\$0.26)
				2012	\$0.03 \$0.13
				2011 2008	\$0.13 \$0.01
				2008	\$0.01 \$0.01
				2007	\$0.01 \$0.01
				2003	\$0.01 \$0.01
				2002	\$0.01
		24-1900-27102	Interest Revenue	2018	\$11.68
				2017	\$7.35
				2016	\$7.49
				2015	\$8.40
				2014	\$0.21
				2013	\$0.05
				2012	\$0.03



24-1900-27102 24-1900-27103	Interest Revenue	2011 2007 2005	\$0.10 \$0.01
24-1900-27103			
24-1900-27103		2005	
24-1900-27103		2000	\$0.02
24-1900-27103		2002	\$0.02
24-1900-27103		2001	\$0.01
	Refund Interest Revenue	2019	(\$5.01)
		Fund Total:	\$552.82
42-5766015 LANE COUNTY EXT SVC	LOCAL OPTION		
242-5766015-27101	Revenue	2018	\$626.76
		2017	\$76.32
		2016	\$39.92
242-5766015-27102	Interest Revenue	2018	\$17.01
		2017	\$12.25
		2016	\$11.88
242-5766015-27103	Refund Interest Revenue	2019	(\$4.15)
		Fund Total:	\$779.99
90-1706 LANE COUNTY LOCAL OPT	ION		
290-1706-27101	Revenue	2018	\$21,518.92
		2017	\$1,933.55
		2016	\$1,011.23
		2015	\$1,361.68
		2014	\$2.90
		2013	(\$16.44)
290-1706-27102	Interest Revenue	2018	\$583.94
		2017	\$310.09
		2016	\$300.38
		2015	\$523.29
		2014	\$12.25
			\$2.92
290-1706-27103	Refund Interest Revenue	2019	(\$264.22)
		Fund Total:	\$27,280.49
6-1706 LANE COUNTY - BOND			
36-1706-27101	Revenue	2014	\$0.55
		2013	(\$3.27)
		2012	\$0.43
		2011	\$1.23
		2008	\$0.09
		2007	\$0.06
		2005	\$0.13
		2002	\$0.27
		2001	\$0.06
		1994	(\$0.21)
		1993	(\$0.06)
36-1706-27102	Interest Revenue	2014	\$2.35
		2013	\$0.58
		2012	\$0.33
		2011	\$1.07
			\$0.10
			\$0.07
			\$0.20
			\$0.51
			\$0.12
	242-5766015-27103 20-1706 LANE COUNTY LOCAL OPT 290-1706-27101 290-1706-27102 290-1706-27103 3-1706 LANE COUNTY - BOND 36-1706-27101	242-5766015-27103 Refund Interest Revenue 290-1706 LANE COUNTY LOCAL OPTION 290-1706-27101 Revenue 290-1706-27102 Interest Revenue 290-1706-27103 Refund Interest Revenue 3-1706 LANE COUNTY - BOND 36-1706-27101 Revenue	2017 2016 242-5766015-27103 Refund Interest Revenue 2019 Fund Total: 290-1706 LANE COUNTY LOCAL OPTION 290-1706-27101 Revenue 2018 2017 2016 2015 2014 2013 2013 2016 2015 2014 2013 2016 2015 2014 2013 2016 2015 2014 2013 2016 2015 2014 2013 2016 2015 2014 2013 2016 2015 2014 2013 2016 2015 2014 2013 2016 2015 2014 2013 2016 2015 2014 2013 2016 2015 2014 2013 2016 2015 2014 2013 2015 2014 2015 2014 2015 2015 2015 2015 2015 2015 2015 2015



District	Fund	Account	Description		Year	Period Revenue
		36-1706-27103	Refund Interest Revenue		2019	(\$9.89)
				Fund	l Total:	(\$5.28)
				District	t Total:	\$98,637.06
				Totals by Year:	2019	(\$968.99)
					2018	\$77,632.32
					2017	\$9,861.25
					2016	\$5,773.78
					2015	\$6,286.22
					2014	\$53.55
					2013	(\$48.17)
					2012	\$9.65
					2011	\$28.10
					2008	\$2.22
					2007	\$1.51
					2005	\$3.60
					2002	\$6.75
					2001	\$1.57
					1994	(\$5.04)

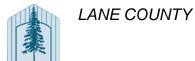
1993

(\$1.26)





District	Fund	Account	Description	Year	Period Revenue
LANE CO	- YTNUC	· MISCELLANEOUS REVENUE			
	01-900	0 PREPAYMENTS			
		01-9000-27101-011	Prepay Suspense	2019	\$558.91
		01-9000-27101-025	Prepay Farm Deferrals	2019	\$4,097.32
		01-9000-27101-032	Prepay Forest	2019	(\$2,022.11)
		01-9000-27101-033	Prepay Clerical Error	2019	\$1,823.73
				Fund Total:	\$4,457.85
	1001	REFUNDS & OVER/SHORT			
		01-0000-11002	Over and Short	2019	\$65.92
		01-0000-27105	Refund	2019	(\$61,447.51)
				Fund Total:	(\$61,381.59)
	24-000	0 LC - REVENUE			
		24-0000-27101	Revenue	2017	\$89.65
				2016	\$60.00
				2015	\$37.70
				2002	\$15.00
				1994	(\$15.00)
		24-2710450-46652	Warrant Recording Fee Revenue	2017	\$143.45
				2016	\$96.00
				2015	\$60.32
		24-2710460-46652	HCSD Recording Fee Revenue	2016	\$63.00
				2015	\$39.59
				Fund Total:	\$589.71
	24-010	9 LC - MISC FEES			
		24-0109-43350-020	Late Filing Fees	2019	\$10.00
		24-0109-44450-020	Public Information(PTM)	2019	\$77.30
		24-0109-46684-020	AT Application Fee	2019	\$600.00
		24-0109-48985-040	Bank Return Item Fee	2018	\$140.00
				Fund Total:	\$827.30
				District Total:	(\$55,506.73)
				Totals by Year: 2019	(\$56,236.44)
				2018	\$140.00
				2017	\$233.10
				2016	\$219.00
				2015	\$137.61
				2002	\$15.00
				1994	(\$15.00)



District	Fund	Account	Description	Year	Period Revenue
STATE	OF OREG				
	56-0000				
		56-0000-27102	Interest Revenue	2018	\$7,453.54
				2017	\$5,250.30
				2016	\$5,098.18
				2015	\$6,141.47
				2014	\$118.21
				2013	\$34.89
				2012	\$18.17
				2011	\$57.62
				2008 2007	\$5.60 \$3.74
				2005 2002	\$9.90 \$18.88
				2002	\$4.33
				Fund Total:	\$24,214.83
	56-0001				40.004.00
		56-0001-27102	Interest Revenue	2018	\$2,661.66
				2017	\$1,877.28
				2016	\$1,831.77
				2015	\$2,195.41
				2014	\$41.57
				2013	\$12.57
				2012 2011	\$6.78 \$21.18
				2008	\$1.18 \$1.93
				2007	\$1.93 \$1.31
				2007	\$3.66
				2002	\$6.65
				2001	\$1.55
				Fund Total:	\$8,663.32
				District Total:	\$32,878.15
				Totals by Year: 2018	\$10,115.20
				2017	\$7,127.58
				2017	\$6,929.95
				2016	\$8,336.88
				2013	\$159.78
				2014	\$47.46
				2012	\$24.95 \$78.80
				2011	\$78.80
				2008	\$7.53
				2007	\$5.05
				2005	\$13.56
				2002	\$25.53
				2001	\$5.88



District	Fund	Account	Description	Year	Period Revenue
CITY OF	COBUR	G			
	50-5005	CITY OF COBURG			
		50-5005-27101	Revenue	2018	\$896.43
				2017	\$103.46
				2016	\$54.21
				2015	\$49.91
				2014	\$0.08
				2013	(\$0.52)
				2012	\$0.08
				2011	\$0.21
				2008	\$0.01
				2007	\$0.01
				2005	\$0.02 \$0.03
				2002	\$0.03 \$0.01
				2001 1994	\$0.01 (\$0.07)
				1993	(\$0.07) (\$0.01)
		50-5005-27102	Interest Revenue	2018	\$15.77
		30-3003-27 102	interest Nevenue	2017	\$10.76
				2016	\$10.70
				2015	\$12.44
				2014	\$0.27
				2013	\$0.06
				2012	\$0.03
				2011	\$0.12
				2008	\$0.02
				2007	\$0.01
				2005	\$0.02
				2002	\$0.04
				2001	\$0.01
		50-5005-27103	Refund Interest Revenue	2019	(\$10.75)
				Fund Total:	\$1,143.09
				District Total:	\$1,143.09
				Totals by Year: 2019	(\$10.75)
				2018	\$912.20
				2017	\$114.22
				2016	\$64.64
				2015	\$62.35
				2014	\$0.35
				2013	(\$0.46)
				2012	\$0.11
				2011	\$0.33
				2008	\$0.03
				2007	\$0.02
				2007	\$0.02
				2003	\$0.04
				2002	\$0.07
				1994	(\$0.07)
				1993	(\$0.01)



District	Fund	Account	Description	Year	Period Revenue
CITY OF	COTTAC	GE GROVE			
	50-5010	CITY OF COTTAGE GROVE			
		50-5010-27101	Revenue	2018	\$5,966.75
				2017	\$725.02
				2016	\$382.66
				2015	\$358.18
				2014	\$0.77
				2013	(\$4.42)
				2012	\$0.58
				2011	\$1.62
				2008	\$0.11
				2007	\$0.07
				2005	\$0.14
				2002	\$0.21
				2001	\$0.05
				1994	(\$0.67)
		50 5040 07400	Interest Devenue	1993	(\$0.16)
		50-5010-27102	Interest Revenue	2018	\$104.94
				2017 2016	\$75.37 \$73.67
				2015	\$89.22
				2013	\$2.35
				2014	\$0.50
				2013	\$0.28
				2012	\$0.90
				2008	\$0.08
				2007	\$0.06
				2005	\$0.14
				2002	\$0.26
				2001	\$0.06
		50-5010-27103	Refund Interest Revenue	2019	(\$77.65)
				Fund Total:	\$7,701.09
				District Total:	\$7,701.09
				Totals by Year: 2019	(\$77.65)
				2018	\$6,071.69
				2017	\$800.39
				2016	\$456.33
				2015	\$447.40
				2014	\$3.12
				2013	(\$3.92)
				2012	\$0.86
				2011	\$2.52
				2008	\$0.19
				2007	\$0.13
				2007	\$0.13
				2003	\$0.26 \$0.47
				2002	\$0.47 \$0.11
				1994	(\$0.67)
				1993	(\$0.16)



District	Fund	Account	Description	Y	'ear	Period Revenue
CITY OF	CRESW					
	50-5015					
		50-5015-27101	Revenue		.018	\$1,287.28
					017	\$154.12
					016	\$80.67
					015	\$74.91
					014	\$0.15
					013	(\$0.93)
					012	\$0.12
					011	\$0.32
					8008	\$0.02
					1007	\$0.01
					:005 :002	\$0.02 \$0.03
					002	\$0.03 \$0.01
					994	(\$0.07)
					993	(\$0.07)
		50-5015-27102	Interest Revenue		018	\$22.62
		30-3013-27102	interest ivevenue		017	\$16.02
					016	\$15.53
					015	\$18.66
					014	\$0.49
					013	\$0.11
					012	\$0.06
					011	\$0.18
					8008	\$0.02
					007	\$0.01
					005	\$0.03
					002	\$0.04
					001	\$0.01
		50-5015-27103	Refund Interest Revenue		019	(\$16.40)
				Fund T	otal:	\$1,654.02
				District T	otal:	\$1,654.02
				Totals by Year: 2	.019	(\$16.40)
					018	\$1,309.90
					017	\$170.14
					016	\$96.20
					015	\$93.57
					014	\$0.64
					013	(\$0.82)
					012	\$0.18
					011	\$0.50
					1008	\$0.04
					:008	\$0.04
					:007	\$0.02 \$0.05
					1002	\$0.07
					.001	\$0.02
					994	(\$0.07)
				1	993	(\$0.02)



LANELY

District	Fund	Account	Description	Year	Period Revenue
CITY OF	EUGENE	≣			
	50-5030	CITY OF EUGENE			
		50-5030-27101	Revenue	2018	\$156,958.92
				2017	\$18,620.85
				2016	\$9,798.08
				2015	\$9,111.54
				2014	\$19.43
				2013	(\$110.97)
				2012	\$14.65
				2011	\$39.48
				2008 2007	\$2.66 \$1.70
				2007	\$1.70 \$4.24
				2003	\$6.04
				2002	\$1.41
				1994	(\$14.07)
				1993	(\$3.48)
		50-5030-27102	Interest Revenue	2018	\$2,760.47
		00 0000 27 102	morest revenue	2017	\$1,935.49
				2016	\$1,886.05
				2015	\$2,269.14
				2014	\$58.64
				2013	\$12.79
				2012	\$7.01
				2011	\$22.00
				2008	\$1.99
				2007	\$1.39
				2005	\$4.11
				2002	\$7.35
				2001	\$1.71
		50-5030-27103	Refund Interest Revenue	2019	(\$1,990.72)
				Fund Total:	\$201,427.90
				District Total:	\$201,427.90
				Totals by Year: 2019	(\$1,990.72)
				2018	\$159,719.39
				2017	\$20,556.34
				2016	\$11,684.13
				2015	\$11,380.68
				2014	\$78.07
				2013	(\$98.18)
				2012	\$21.66
				2011	\$61.48
				2008	\$4.65
				2007	\$3.09
				2007	\$8.35
				2003	\$13.39
				2002	\$3.12
				1994	(\$14.07)
				1993	(\$3.48)



District	Fund	Account	Description		Year	Period Revenue
CITY OF	FLOREN	ICE				
	50-5035	CITY OF FLORENCE				
		50-5035-27101	Revenue		2018	\$3,475.74
					2017	\$426.24
					2016	\$225.34
					2015	\$212.46
					2014	\$0.47
					2013	(\$2.92)
					2012 2011	\$0.33 \$0.93
					2008	\$0.08
					2007	\$0.05
					2005	\$0.09
					2002	\$0.15
					2001	\$0.04
					1994	(\$0.47)
					1993	(\$0.08)
		50-5035-27102	Interest Revenue		2018	\$61.13
					2017	\$44.32
					2016	\$43.38
					2015	\$52.92
					2014	\$1.46
					2013	\$0.33
					2012	\$0.17
					2011	\$0.52
					2008 2007	\$0.06 \$0.04
					2007	\$0.10
					2002	\$0.19
					2001	\$0.04
		50-5035-27103	Refund Interest Revenue		2019	(\$46.60)
				Fund	l Total:	\$4,496.51
				Distric	t Total:	\$4,496.51
			ſ	Totals by Year:	2019	(\$46.60)
				rotalo by rour.	2018	\$3,536.87
					2017	\$470.56
					2016	\$268.72
					2015	\$265.38
					2014	\$1.93
					2013	(\$2.59)
					2012	\$0.50
					2011	\$1.45
					2008	\$0.14
					2007	\$0.09
					2005	\$0.19
					2002	\$0.34
					2001	\$0.08
					1994	(\$0.47)
					1993	(\$0.08)
			L			(\$0.00)

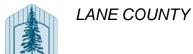


District	Fund	Account	Description		Year	Period Revenue
CITY OF	JUNCTI	ON CITY				
	50-5040	CITY OF JUNCTION CITY				
		50-5040-27101	Revenue		2018	\$3,394.77
					2017	\$401.76
					2016	\$209.12
					2015	\$194.62
					2014	\$0.42
					2013	(\$2.36)
					2012	\$0.30
					2011	\$0.82
					2008	\$0.05
					2007	\$0.03
					2005	\$0.07
					2002	\$0.11
					2001	\$0.02
					1994	(\$0.30)
		E0 E040 27102	Interest Revenue		1993 2018	(\$0.07) \$59.70
		50-5040-27102	interest Revenue		2017	\$39.70 \$41.76
					2017	\$40.25
					2015	\$48.47
					2013	\$1.26
					2013	\$0.27
					2012	\$0.14
					2011	\$0.46
					2008	\$0.04
					2007	\$0.03
					2005	\$0.07
					2002	\$0.13
					2001	\$0.03
		50-5040-27103	Refund Interest Revenue		2019	(\$42.62)
				Fund	Total:	\$4,349.35
				District	-	\$4,349.35
				Totals by Year:	2019	(\$42.62)
					2018	\$3,454.47
					2017	\$443.52
					2016	\$249.37
					2015	\$243.09
					2014	\$1.68
					2013	(\$2.09)
					2012	\$0.44
					2011	\$1.28
					2008	\$0.09
					2007	\$0.06
					2005	\$0.14
					2002	\$0.24
					2001	\$0.05
					1994	(\$0.30)
					1993	(\$0.07)
						



LANE COUNTY

District	Fund	Account	Description		Year	Period Revenue
CITY OF	LOWELI	L				
	50-5045	CITY OF LOWELL				
		50-5045-27101	Revenue		2018	\$183.57
					2017	\$22.54
					2016	\$11.88
					2015	\$11.11
					2014	\$0.01
					2013	(\$0.14)
					2012	\$0.02
					2011	\$0.05
					2002	\$0.01
			<u>-</u>		1994	(\$0.02)
		50-5045-27102	Interest Revenue		2018	\$3.23
					2017	\$2.34
					2016	\$2.30
					2015 2014	\$2.76 \$0.08
					2014	\$0.08 \$0.01
					2013	\$0.01
					2012	\$0.01
					2002	\$0.02
		50-5045-27103	Refund Interest Revenue		2019	(\$2.41)
		00 0040 27 100	reduite interest revenue			
				Fund	l Total:	\$237.38
				Distric	t Total:	\$237.38
				Totals by Year:	2019	(\$2.41)
					2018	\$186.80
					2017	\$24.88
					2016	\$14.18
					2015	\$13.87
					2014	\$0.09
					2013	(\$0.13)
					2012	\$0.03
					2011	\$0.07
					2002	\$0.02
					1994	(\$0.02)



District	Fund	Account	Description	Ye	ear	Period Revenue
CITY OF	OAKRID					
	50-5050					
		50-5050-27101	Revenue		018	\$1,339.21
					017	\$163.56
					016	\$85.95
					015	\$80.68
					014	\$0.20
					013	(\$1.08)
					012	\$0.14
					011	\$0.39
					207	\$0.02
					007	\$0.02
					005 002	\$0.04 \$0.06
					001	\$0.08
					994	(\$0.18)
					993	(\$0.04)
		50-5050-27102	Interest Revenue) 18	\$23.53
		30-3030-27 102	interest ivevenue		017	\$17.00
					016	\$16.54
					015	\$20.10
					014	\$0.58
					013	\$0.13
					012	\$0.07
					011	\$0.22
					008	\$0.02
					007	\$0.01
					005	\$0.04
					002	\$0.08
					001	\$0.02
		50-5050-27103	Refund Interest Revenue		019	(\$17.73)
				Fund To	otal:	\$1,729.59
				District To	otal:	\$1,729.59
				Totals by Year: 20	019	(\$17.73)
					018	\$1,362.74
					017	\$180.56
					016	\$102.49
					015	\$100.78
					014	\$0.78
					013	(\$0.95)
					012	\$0.21
					011	\$0.61
					008	\$0.04
					007	\$0.04
					005	\$0.08
					002	\$0.14
					001	\$0.03
					994	(\$0.18)
				19	993	(\$0.04)



District	Fund	Account	Description	Year	Period Revenue
CITY OF	SPRING	FIELD			
	50-5055	CITY OF SPRINGFIELD			
		50-5055-27101	Revenue	2018	\$40,011.76
				2017	\$4,798.33
				2016	\$2,569.13
				2015	\$2,393.20
				2014	\$5.50
				2013	(\$31.20)
				2012	\$4.07
				2011	\$11.05
				2008 2007	\$0.75 \$0.42
				2007	\$0.42 \$0.86
				2003	\$0.86 \$1.16
				2002	\$0.26
				1994	(\$2.96)
				1993	(\$0.79)
		50-5055-27102	Interest Revenue	2018	\$703.70
				2017	\$498.78
				2016	\$494.59
				2015	\$596.06
				2014	\$16.72
				2013	\$3.59
				2012	\$1.97
				2011	\$6.17
				2008	\$0.53
				2007	\$0.34
				2005	\$0.86
				2002	\$1.42
				2001	\$0.33
		50-5055-27103	Refund Interest Revenue	2019	(\$524.45)
				Fund Total:	\$51,562.15
				District Total:	\$51,562.15
				Totals by Year: 2019	(\$524.45)
				2018	\$40,715.46
				2017	\$5,297.11
				2016	\$3,063.72
				2015	\$2,989.26
				2014	\$22.22
				2013	(\$27.61)
				2012	\$6.04
				2011	\$17.22
				2008	\$1.28
				2007	\$0.76
				2005	\$1.72
				2002	\$2.58
				2001	\$0.59
				1994	(\$2.96)
				1993	(\$0.79)
				.550	(ψοο)



District	Fund	Account	Description	Year	Period Revenue
CITY OF	VENETA	ı			
	50-5060	CITY OF VENETA			
		50-5060-27101	Revenue	2018	\$2,040.34
				2017	\$252.30
				2016	\$129.61
				2015	\$121.42
				2014	\$0.27
				2013	(\$1.45)
				2012 2011	\$0.20 \$0.56
				2008	\$0.03
				2007	\$0.02
				2005	\$0.04
				2002	\$0.05
				2001	\$0.01
				1994	(\$0.17)
				1993	(\$0.04)
		50-5060-27102	Interest Revenue	2018	\$35.89
				2017	\$26.21
				2016	\$24.96
				2015	\$30.24
				2014 2013	\$0.78 \$0.17
				2013	\$0.17 \$0.10
				2012	\$0.31
				2008	\$0.02
				2007	\$0.02
				2005	\$0.04
				2002	\$0.06
				2001	\$0.01
		50-5060-27103	Refund Interest Revenue	2019	(\$26.38)
				Fund Total:	\$2,635.62
				District Total:	\$2,635.62
				Totals by Year: 2019	(\$26.38)
				2018	\$2,076.23
				2017	\$278.51
				2016	\$154.57
				2015	\$151.66
				2014	\$1.05
				2013	(\$1.28)
				2012	\$0.30
				2011	\$0.87
				2008	\$0.05
				2007	\$0.04
				2005	\$0.08
				2002	\$0.11
				2001	\$0.02
				1994	(\$0.17)
				1993	(\$0.04)

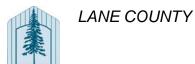


District	Fund	Account	Description		Year	Period Revenue
CITY OF	WESTFI	R				
	50-5065	CITY OF WESTFIR				
		50-5065-27101	Revenue		2018	\$162.24
					2017	\$20.03
					2016	\$11.02
					2015	\$10.41
					2014	\$0.00
					2013	(\$0.14)
					2012	\$0.01
					2011	\$0.05
					2002	\$0.01
					1994	(\$0.02)
		50-5065-27102	Interest Revenue		2018	\$2.85
					2017	\$2.10
					2016	\$2.14
					2015	\$2.60
					2014	\$0.06
					2013	\$0.01
					2012	\$0.01
					2011	\$0.02
					2002	\$0.01
		50-5065-27103	Refund Interest Revenue		2019	(\$2.20)
				Fund	l Total:	\$211.21
				Distric	t Total:	\$211.21
				Totals by Year:	2019	(\$2.20)
					2018	\$165.09
					2017	\$22.13
					2016	\$13.16
					2015	\$13.01
					2014	\$0.06
					2013	(\$0.13)
					2012	\$0.02
					2011	\$0.07
					2002	\$0.02
					1994	(\$0.02)



LANE COUNTY

District Fund Account	Description	Year	Period Revenue
EUGENE TD93-06			
50-5038 EUGENE TD93-06			
50-5038-27101	Revenue	1994	(\$0.01)
		Fund Total:	(\$0.01)
		District Total:	(\$0.01)
		Totals by Year: 1994	(\$0.01)



District	Fund	Account	Description	Yea	r Period Revenue
BAILEY	SPENCE	R RURAL FIRE PROTECTION DIS			
	60-6004	BAILEY SPENCER RFPD			
		60-6004-27101	Revenue	201	
				201	
				201	
				201	
				201	
				201	
				201	
				201	
				200	
				199	
		60-6004-27102	Interest Revenue	201	
				201	
				201	
				201	
				201	
				201:	
				201:	
				201	
		00 0004 07400	Defined Interest Devenue	200	
		60-6004-27103	Refund Interest Revenue	201	
				Fund Tota	al: \$228.63
				District Tota	s 228.63
			Totals	s by Year: 201	
				201	8 \$181.02
				201	7 \$23.72
				201	6 \$13.27
				201	5 \$12.86
				201	4 \$0.06
				201	3 (\$0.12)
				201	
				201	
				200	
				199	



District	Fund	Account	Description	Year	Period Revenue
COBUR	G RURAL	FIRE PROTECTION DISTRICT			
	60-6008	COBURG RFPD			
		60-6008-27101	Revenue	2018	\$803.66
				2017	\$81.44
				2016	\$42.45
				2015	\$39.50
				2014	\$0.08
				2013	(\$0.43)
				2012	\$0.07
				2011	\$0.17
				2008	\$0.01
				2007	\$0.01
				2005	\$0.01
				2002	\$0.03
				2001	\$0.01
				1994	(\$0.03)
				1993	(\$0.01)
		60-6008-27102	Interest Revenue	2018	\$14.15
				2017	\$8.47
				2016	\$8.18
				2015	\$9.84
				2014	\$0.25
				2013	\$0.05
				2012	\$0.03
				2011	\$0.09
				2007	\$0.01
				2005	\$0.02
				2002	\$0.03
				2001	\$0.01
		60-6008-27103	Refund Interest Revenue	2019	(\$8.88)
				Fund Total:	\$999.22
	62-6008				
		62-6008-27101	Revenue	2017	\$10.37
				2016	\$4.84
				2015	\$4.60
				2014	\$0.00
				2013	(\$0.08)
				2012	\$0.01
				2011	\$0.03
				1994	(\$0.01)
		62-6008-27102	Interest Revenue	2017	\$1.09
				2016	\$0.94
				2015	\$1.14
				2014	\$0.04
				2013	\$0.01
				2012	\$0.01
				2011	\$0.02
		62-6008-27103	Refund Interest Revenue	2019	(\$0.84)
				Fund Total:	\$22.17



LANE COUNTY

Fund Revenue Distribution For Period From 06-01-2019 To 06-15-2019

District Fund **Period Revenue** Account Description Year \$1,021.39 **District Total:** 2019 Totals by Year: (\$9.72)2018 \$817.81 2017 \$101.37 2016 \$56.41 2015 \$55.08 2014 \$0.37 2013 (\$0.45)2012 \$0.12 2011 \$0.31 2008 \$0.01 2007 \$0.02 2005 \$0.03 2002 \$0.06 2001 \$0.02

1994

1993

(\$0.04)

(\$0.01)



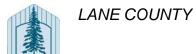
LANE COUNTY

District Fund	Account	Description	Year	Period Revenue
CRESWELL RU	JRAL FIRE PROTECTION DIS	STRICT		
60-60	12 CRESWELL RFPD			
	60-6012-27101	Revenue	2002	\$0.03
			2001	\$0.01
			1994	(\$0.07)
			1993	(\$0.02)
	60-6012-27102	Interest Revenue	2002	\$0.04
		2001	\$0.01	
			Fund Total:	\$0.00
			District Total:	\$0.00
			Totals by Year: 2002	\$0.07
			2001	\$0.02
			1994	(\$0.07)
			1993	(\$0.02)

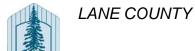


District	Fund	Account	Description		Year	Period Revenue
DEXTER	RURAL	FIRE PROTECTION DISTRICT				_
	60-6020	DEXTER RFPD				
		60-6020-27101	Revenue		2018	\$444.71
					2017	\$55.18
					2016	\$28.75
					2015	\$26.99
					2014	\$0.07
					2013	(\$0.32)
					2012	\$0.04
					2011	\$0.15
					2008	\$0.01
					2007	\$0.01
					2005	\$0.01
					2002	\$0.01
					1994	(\$0.02)
					1993	(\$0.01)
		60-6020-27102	Interest Revenue		2018	\$7.82
				2017	\$5.74	
				2016	\$5.55	
					2015	\$6.73
					2014	\$0.19
					2013	\$0.05
					2012	\$0.02
					2011	\$0.08
					2007	\$0.01
					2005	\$0.01
					2002	\$0.02
		60-6020-27103	Refund Interest Revenue		2019	(\$5.82)
				Fund	d Total:	\$575.98
				Distric	t Total:	\$575.98
				Totals by Year:	2019	(\$5.82)
					2018	\$452.53
					2017	\$60.92
					2016	\$34.30
					2015	\$33.72
					2014	\$0.26
					2013	(\$0.27)
					2012	\$0.06
					2011	\$0.23
					2008	\$0.01
					2008	\$0.01
					2005	\$0.02
					2002	\$0.03
					1994	(\$0.02)
					1993	(\$0.01)

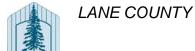
Page 1



District	Fund	Account	Description		Year	Period Revenue
EUGENE		FIRE PROTECTION DISTRICT 1				
	60-6028					
		60-6028-27101	Revenue		2018	\$487.11
					2017	\$58.85
					2016	\$30.90
					2015	\$28.87
					2014	\$0.07
					2013	(\$0.32)
					2012	\$0.03
					2011	\$0.08
					2008	\$0.01
					2007	\$0.01
					2005	\$0.01
					2002	\$0.02
					1994	(\$0.03)
					1993	(\$0.01)
		60-6028-27102	Interest Revenue		2018	\$8.57
					2017	\$6.12
					2016	\$5.97
					2015	\$7.20
					2014	\$0.19
					2013	\$0.04
					2012	\$0.02
					2011	\$0.05
					2005	\$0.01
					2002	\$0.02
		00 0000 07400	Defined Interest Devenue		2001	\$0.01
		60-6028-27103	Refund Interest Revenue		2019	(\$6.18)
				Fund	l Total:	\$627.62
				Distric	t Total:	\$627.62
				Totals by Year:	2019	(\$6.18)
				-	2018	\$495.68
					2017	\$64.97
					2016	\$36.87
					2015	\$36.07
					2014	\$0.26
					2013	(\$0.28)
					2012	\$0.05
					2011	\$0.13
					2008	\$0.01
					2007	\$0.01 \$0.01
					2005	\$0.02
					2002	\$0.04
					2001	\$0.01
					1994	(\$0.03)
					1993	(\$0.01)



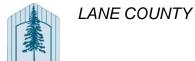
District	Fund	Account	Description		Year	Period Revenue
GOSHEN	N RURAL	FIRE PROTECTION DISTRICT				
	60-6032	2 GOSHEN RFPD				
		60-6032-27101	Revenue		2018	\$848.36
					2017	\$104.04
					2016	\$55.30
					2015	\$51.45
					2014	\$0.12
					2013	(\$0.62)
					2012	\$0.08
					2011	\$0.17
					2008	\$0.01
					2007	\$0.01
					2005	\$0.01
					2002	\$0.03
					2001	\$0.01
					1994	(\$0.08)
					1993	(\$0.02)
		60-6032-27102	Interest Revenue		2018	\$14.91
					2017	\$10.81
					2016	\$10.67
					2015	\$12.81
					2014	\$0.32
					2013	\$0.07
					2012	\$0.04
					2011	\$0.09
					2007	\$0.01
					2005	\$0.02
					2002	\$0.03
					2001	\$0.01
		60-6032-27103	Refund Interest Revenue		2019	(\$11.15)
		00 0002 27 100	Troiding interest revenue	Func	I Total:	\$1,097.51
				Distric	i iotai:	\$1,097.51
				Totals by Year:	2019	(\$11.15)
					2018	\$863.27
					2017	\$114.85
					2016	\$65.97
					2015	\$64.26
					2014	\$0.44
					2013	(\$0.55)
					2013	\$0.12
					2011	\$0.26
					2008	\$0.01
					2007	\$0.02
					2005	\$0.03
					2002	\$0.06
					2001	\$0.02
					1994	(\$0.08)
					1993	(\$0.02)
				I		,



District	Fund	Account	Description		Year	Period Revenue
HAZELD	ELL RUR	RAL FIRE PROTECTION DISTRICT				
	60-6034	HAZELDELL RFPD				
		1	Revenue		2018	\$199.10
					2017	\$24.45
					2016	\$12.78
					2015	\$11.93
					2014	\$0.01
					2013	(\$0.14)
					2012	\$0.02
					2011	\$0.05
		60-6034-27102	Interest Revenue		2018	\$3.49
					2017	\$2.53
					2016	\$2.48
					2015	\$2.97
					2014	\$0.06
					2013	\$0.02
					2012	\$0.01
					2011	\$0.03
					2005	\$0.01
		60-6034-27103	Refund Interest Revenue		2019	(\$2.56)
				Fund	l Total:	\$257.24
				Distric	t Total:	\$257.24
				Totals by Year:	2019	(\$2.56)
					2018	\$202.59
					2017	\$26.98
					2016	\$15.26
					2015	\$14.90
					2014	\$0.07
					2013	(\$0.12)
					2012	\$0.03
					2011	\$0.08
					2005	\$0.01



District	Fund	Account	Description		Year	Period Revenue
JUNCTIO	ON CITY	RURAL FIRE PROTECTION DIST				
	60-6036	JUNCTION CITY RFPD				
		60-6036-27101	Revenue		2018	\$1,666.34
					2017	\$200.43
					2016	\$104.49
					2015	\$98.62
					2014	\$0.27
					2013	(\$1.49)
					2012	\$0.20
					2011	\$0.38
					2008	\$0.02
					2007	\$0.02
					2005	\$0.04
					2002	\$0.04
					1994	(\$0.06)
					1993	(\$0.01)
		60-6036-27102	Interest Revenue		2018	\$29.31
					2017	\$20.83
					2016	\$20.14
					2015	\$24.55
					2014	\$0.78
					2013	\$0.17
					2012	\$0.10
					2011	\$0.21
					2008	\$0.02
					2007	\$0.01
					2005	\$0.04
					2002	\$0.05
					2001	\$0.01
		60-6036-27103	Refund Interest Revenue		2019	(\$22.27)
				Fund	l Total:	\$2,143.24
				District	t Total:	\$2,143.24
				Totals by Year:	2019	(\$22.27)
					2018	\$1,695.65
					2017	\$221.26
					2016	\$124.63
					2015	\$123.17
					2014	\$1.05
					2013	(\$1.32)
					2012	\$0.30
					2011	\$0.59
					2008	\$0.04
					2007	\$0.03
					2007	\$0.08
					2002	\$0.09
					2001	\$0.01
					1994	(\$0.06)
					1993	(\$0.01)

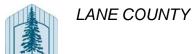


District	Fund	Account	Description		Year	Period Revenue
LAKE CF	REEK RU	JRAL FIRE PROTECTION DIST				
	60-6039	LAKE CREEK RFPD				
		60-6039-27101	Revenue		2018	\$148.02
					2017	\$18.61
					2016	\$9.92
					2015	\$9.43
					2014	\$0.01
					2013	(\$0.12)
					2012	\$0.01
					2011	\$0.04
					2002	\$0.01
					1994	(\$0.01)
		60-6039-27102	Interest Revenue		2018	\$2.60
					2017	\$1.92
					2016	\$1.93
					2015	\$2.37
					2014	\$0.06
					2013	\$0.01
					2012	\$0.01
					2011	\$0.02
		00 0000 07400	B (11) 1B		2002	\$0.01
		60-6039-27103	Refund Interest Revenue		2019	(\$2.00)
				Fund	d Total:	\$192.85
				Distric	t Total:	\$192.85
				Totals by Year:	2019	(\$2.00)
					2018	\$150.62
					2017	\$20.53
					2016	\$11.85
					2015	\$11.80
					2014	\$0.07
					2013	(\$0.11)
					2012	\$0.02
					2011	\$0.06
					2002	\$0.02
					1994	(\$0.01)

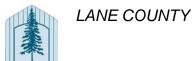


LANE COUNTY

District	Fund	Account	Description	Year	Period Revenue
LANE FI	IRE AUTI	HORITY			
	60-6030	LANE COUNTY FIRE DISTRICT #1			
		60-6030-27101	Revenue	2016	\$214.44
				2015	\$199.88
				2014	\$0.43
				2013	(\$2.43)
				2012	\$0.31
				2011	\$0.87
				2008	\$0.05
				2007	\$0.04
				2005	\$0.08
				2002	\$0.12
				2001	\$0.03
				1994	(\$0.33)
				1993	(\$0.08)
		60-6030-27102	Interest Revenue	2016	\$41.28
				2015	\$49.80
				2014	\$1.31
				2013	\$0.28
				2012	\$0.15
				2011	\$0.49
				2008	\$0.04
				2007	\$0.03
				2005	\$0.08
				2002	\$0.15
				2001	\$0.03
		60-6030-27103	Refund Interest Revenue	2019	(\$28.27)
				Fund Total:	\$478.78
	60-6040	LANE FIRE AUTHORITY			
		60-6040-27101	Revenue	2018	\$5,878.99
				2017	\$720.46
				2016	\$158.81
				2015	\$146.78
				2014	\$0.29
				2013	(\$1.69)
				2012	\$0.21
				2011	\$0.59
				2008	\$0.04
				2007	\$0.03
				2005	\$0.06
				2002	\$0.09
				2001	\$0.02
				1994	(\$0.25)
				1993	(\$0.06)
		60-6040-27102	Interest Revenue	2018	\$103.40
				2017	\$74.88
				2016	\$30.57
				2015	\$36.54
				2014	\$0.90
				2013	\$0.20
				2012	\$0.10
				2011	\$0.33
				2008	\$0.03



OREGON	_		110111 00 01 2010 10 00 10 2010			
District	Fund	Account	Description		Year	Period Revenue
		60-6040-27102	Interest Revenue		2007	\$0.02
					2005	\$0.06
					2002	\$0.11
					2001	\$0.03
		60-6040-27103	Refund Interest Revenue		2019	(\$47.11)
				Fund	d Total:	\$7,104.43
				Distric	t Total:	\$7,583.21
				Totals by Year:	2019	(\$75.38)
					2018	\$5,982.39
					2017	\$795.34
					2016	\$445.10
					2015	\$433.00
					2014	\$2.93
					2013	(\$3.64)
					2012	\$0.77
					2011	\$2.28
					2008	\$0.16
					2007	\$0.12
					2005	\$0.28
					2002	\$0.47
					2001	\$0.11
					1994	(\$0.58)
					1993	(\$0.14)



District	Fund	Account	Description		Year	Period Revenue
LORANI	ERURAL	FIRE PROTECTION DISTRICT				
	60-6042	2 LORANE RFPD				
		60-6042-27101	Revenue		2018	\$136.08
					2017	\$16.66
					2016	\$9.89
					2015	\$9.38
					2014	\$0.00
					2013	(\$0.13)
					2012	\$0.01
					2011	\$0.05
					2005	\$0.01
					2002	\$0.01
					1994	(\$0.02)
		60-6042-27102	Interest Revenue		2018	\$2.40
					2017	\$1.74
					2016	\$1.92
					2015	\$2.36
					2014	\$0.06
					2013	\$0.01
					2012	\$0.01
					2011	\$0.02
					2005	\$0.01
		00 0040 07400	D (11)		2002	\$0.01
		60-6042-27103	Refund Interest Revenue		2019	(\$1.96)
				Fund ¹	Total:	\$178.52
				District ²	Total:	\$178.52
				Totals by Year:	2019	(\$1.96)
					2018	\$138.48
					2017	\$18.40
					2016	\$11.81
					2015	\$11.74
					2014	\$0.06
					2013	(\$0.12)
					2012	\$0.02
					2012	\$0.07
					2005	\$0.02
					2003	\$0.02
					1994	
					1994	(\$0.02)



District		Account	Description	Ye	ear Perio	d Revenue
LOWELL	RURAL	FIRE PROTECTION DISTRICT				
	60-6044	LOWELL RFPD				
		60-6044-27101	Revenue	20	18	\$607.89
				20	17	\$74.28
				20	16	\$38.62
				20		\$35.72
				20		\$0.07
				20		(\$0.42)
				20		\$0.06
				20		\$0.16
				20		\$0.01
				20		\$0.01
				20		\$0.01
				20		\$0.03
				20		\$0.01
				19		(\$0.06)
				19		(\$0.01)
		60-6044-27102	Interest Revenue	20		\$10.71
				20		\$7.72
				20		\$7.44
				20		\$8.88
				20		\$0.24
				20		\$0.05
				20		\$0.03
				20 20		\$0.09 \$0.01
				20		\$0.01
				20		\$0.02 \$0.04
				20		\$0.04 \$0.01
		60-6044-27103	Refund Interest Revenue	20		(\$7.81)
		00-0044-27 103	Refulid interest Nevende			
				Fund To		\$783.81
				District To	tal:	\$783.81
				Totals by Year: 20	19	(\$7.81)
				20	18	\$618.60
				20	17	\$82.00
				20	16	\$46.06
				20		\$44.60
				20		\$0.31
				20		(\$0.37)
				20		\$0.09
				20		\$0.25
				20		\$0.01
				20		\$0.02
				20		\$0.02
				20		\$0.03
				20		\$0.07
				19		(\$0.06)
				19	180	(\$0.01)



District	Fund	Account	Description		Year	Period Revenue
MAPLET	ON FIRE	DEPARTMENT				_
	60-6060	MAPLETON FIRE DISTRICT				
		60-6060-27101	Revenue		2018	\$115.18
					2017	\$20.86
					2016	\$11.15
					2015	\$10.29
					2014	\$0.00
					2013	(\$0.14)
					2012	\$0.01
					2011	\$0.05
		60 6060 27102	Interest Revenue		1994	(\$0.01) \$2.03
		60-6060-27102	interest Revenue		2018 2017	\$2.03 \$2.17
					2017	\$2.17 \$2.14
					2015	\$2.57
					2014	\$0.06
					2013	\$0.01
					2012	\$0.01
					2011	\$0.02
					2002	\$0.01
		60-6060-27103	Refund Interest Revenue		2019	(\$2.08)
				Fund	l Total:	\$164.33
				Distric	t Total:	\$164.33
				Totals by Year:	2019	(\$2.08)
					2018	\$117.21
					2017	\$23.03
					2016	\$13.29
					2015	\$12.86
					2014	\$0.06
					2013	(\$0.13)
					2012	\$0.02
					2011	\$0.07
					2002	\$0.01
					1994	(\$0.01)



District	Fund	Account	Description	Year	Period Revenue
MCKEN	ZIE RUR	AL FIRE PROTECTION DISTRICT			
	60-6072	MCKENZIE RFPD			
		60-6072-27101	Revenue	2018	\$1,852.36
				2017	\$226.28
				2016	\$119.27
				2015	\$111.19
				2014	\$0.21
				2013	(\$1.38)
				2012	\$0.18
				2011	\$0.49
				2008	\$0.03
				2007	\$0.02
				2005	\$0.05
				2002	\$0.08
				2001	\$0.02
				1994	(\$0.17)
				1993	(\$0.04)
		60-6072-27102	Interest Revenue	2018	\$32.59
				2017	\$23.53
				2016	\$22.95
				2015	\$27.70
				2014	\$0.73
				2013	\$0.16
				2012	\$0.09
				2011	\$0.28
				2008	\$0.02
				2007	\$0.02
				2005	\$0.05
				2002	\$0.10
				2001	\$0.02
		60-6072-27103	Refund Interest Revenue	2019	(\$24.15)
				Fund Total:	\$2,392.68
	62-6072	2 MCKENZIE RFPD - BOND 62-6072-27101	Revenue	1004	(\$0.04)
		02-00/2-2/101	Revenue	1994	(\$0.01)
				Fund Total:	(\$0.01)



Fund Revenue Distribution For Period From 06-01-2019 To 06-15-2019

District Fund **Period Revenue** Account Description Year \$2,392.67 **District Total:** 2019 (\$24.15) Totals by Year: 2018 \$1,884.95 2017 \$249.81 2016 \$142.22 2015 \$138.89 2014 \$0.94 2013 (\$1.22)2012 \$0.27 2011 \$0.77 2008 \$0.05 2007 \$0.04 2005 \$0.10 2002 \$0.18

2001

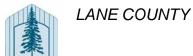
1994

1993

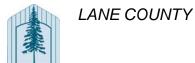
\$0.04

(\$0.18)

(\$0.04)



District	Fund	Account	Description		Year	Period Revenue
MOHAW	K VALLE	Y RURAL FIRE PROTECTION DIST				_
	60-6045	MOHAWK VALLEY RFPD				
		60-6045-27101	Revenue		2018	\$992.59
					2017	\$99.65
					2016	\$51.97
					2015	\$48.19
					2014	\$0.09
					2013	(\$0.60)
					2012	\$0.08
					2011	\$0.21
					2008	\$0.02
					2007	\$0.01
					2005	\$0.02
					2002	\$0.04
					2001	\$0.01
					1994	(\$0.07)
		00 00 15 07100			1993	(\$0.02)
		60-6045-27102	Interest Revenue		2018	\$17.46
					2017	\$10.37
					2016	\$10.01
					2015	\$12.01 \$0.30
					2014 2013	\$0.30 \$0.06
					2013	\$0.06 \$0.03
					2012	\$0.03 \$0.12
					2008	\$0.02
					2007	\$0.02
					2007	\$0.03
					2002	\$0.05
					2001	\$0.01
		60-6045-27103	Refund Interest Revenue		2019	(\$10.97)
				Fund		\$1,231.70
					_	
				District		\$1,231.70
					2019	(\$10.97)
					2018	\$1,010.05
					2017	\$110.02
					2016	\$61.98
					2015	\$60.20
					2014	\$0.39
					2013	(\$0.54)
					2012	\$0.11
					2011	\$0.33
					2008	\$0.04
					2007	\$0.02
					2005	\$0.05
					2002	\$0.09
					2001	\$0.02
					1994	(\$0.07)
					1993	(\$0.02)
					.000	(ψ0.02)



Run: 6/18/2019 8:02:18 AM

MONROE RURAL FIRE PROTECTION DISTRICT 5J 60-6046 MONROE RFPD	District	Fund	Account	Description		Year	Period Revenue
60-6046-27101 Revenue 2018 \$39.44 2017 \$4.83 2016 \$2.56 2015 \$2.43 2014 (\$0.01) 2013 (\$0.03) 2011 \$0.01 2013 (\$0.03) 2011 \$0.01 2013 (\$0.03) 2011 \$0.01 2016 \$0.50 2017 \$0.51 2016 \$0.50 2015 \$0.59 2014 \$0.01 2011 \$0.01 2011 \$0.01 2011 \$0.01 2011 \$0.01 2011 \$0.01 2011 \$0.01 2016 \$0.50 2015 \$0.59 2014 \$0.01 2011 \$0.01	MONRO	E RURAL	FIRE PROTECTION DISTRICT 5J				_
2017 \$4.83		60-6046	MONROE RFPD				
2016 \$2.56 2015 \$2.43 2014 \$2.015 \$2.43 2014 \$3.001 2013 \$3.003 \$2.011 \$3.01			60-6046-27101	Revenue		2018	\$39.44
2015 \$2.43 2014 (\$0.01) 2013 (\$0.03) (\$0.03) (\$0.03) (\$0.03) (\$0.03) (\$0.03) (\$0.03) (\$0.03) (\$0.03) (\$0.03) (\$0.03) (\$0.03) (\$0.03) (\$0.03) (\$0.03) (\$0.01) (\$0.0						2017	\$4.83
2014 (\$0.01) 2013 (\$0.03) (\$0.03) (\$0.03) (\$0.03) (\$0.01) (\$0.						2016	\$2.56
2013 (\$0.03) 2011 \$0.01 \$0.01 \$0.01 \$0.01 \$0.01 \$0.01 \$0.01 \$0.01 \$0.01 \$0.01 \$0.01 \$0.01 \$0.01 \$0.01 \$0.01 \$0.01 \$0.01 \$0.05 \$0.59 \$0.05 \$0.01 \$0.00						2015	
Constraint Con						2014	(\$0.01)
Section Content Cont						2013	(\$0.03)
2017 \$0.51							
2016 \$0.50 2015 \$0.59 2014 \$0.01 \$0.01 \$0.01 \$0.01 \$0.01 \$0.01 \$0.01 \$0.01 \$0.054 \$0.054 \$0.054 \$0.054 \$0.054 \$0.054 \$0.054 \$0.054 \$0.054 \$0.054 \$0.054 \$0.054 \$0.054 \$0.054 \$0.0554 \$0.0554 \$0.0554 \$0.0554 \$0.05554 \$0.05554 \$0.05554 \$0.05554 \$0.05554 \$0.055			60-6046-27102	Interest Revenue		2018	
2015 \$0.59 2014 \$0.01 \$0.01 \$0.01 \$0.01 \$0.01 \$0.01 \$0.054 \$0.0554 \$0							
2014 \$0.01 \$0.01 \$0.01 \$0.01 \$0.01 \$0.01 \$0.01 \$0.01 \$0.01 \$0.01 \$0.054 \$0.054 \$0.054 \$0.054 \$0.054 \$0.054 \$0.054 \$0.054 \$0.054 \$0.054 \$0.054 \$0.054 \$0.054 \$0.0554						2016	\$0.50
Contract							
Refund Interest Revenue 2019 (\$0.54)							
Fund Total: \$51.01 District Total: \$51.01 Totals by Year: 2019 (\$0.54) 2018 \$40.14 2017 \$5.34 2016 \$3.06 2015 \$3.02 2014 \$0.00 2013 (\$0.03)							
District Total: \$51.01 Totals by Year: 2019 (\$0.54) 2018 \$40.14 2017 \$5.34 2016 \$3.06 2015 \$3.02 2014 \$0.00 2013 (\$0.03)			60-6046-27103	Refund Interest Revenue		2019	(\$0.54)
Totals by Year: 2019 (\$0.54) 2018 \$40.14 2017 \$5.34 2016 \$3.06 2015 \$3.02 2014 \$0.00 2013 (\$0.03)					Fund	Total:	\$51.01
2018 \$40.14 2017 \$5.34 2016 \$3.06 2015 \$3.02 2014 \$0.00 2013 (\$0.03)					District	Total:	\$51.01
2017 \$5.34 2016 \$3.06 2015 \$3.02 2014 \$0.00 2013 (\$0.03)					Totals by Year:	2019	(\$0.54)
2016 \$3.06 2015 \$3.02 2014 \$0.00 2013 (\$0.03)						2018	\$40.14
2015 \$3.02 2014 \$0.00 2013 (\$0.03)						2017	\$5.34
2014 \$0.00 2013 (\$0.03)						2016	\$3.06
2014 \$0.00 2013 (\$0.03)						2015	
2013 (\$0.03)						2014	
						2011	\$0.02



District Fu	und Account	Description	Year	Period Revenue
OREGON D	EPT. OF FORESTRY			
55	5-0000 OREGON DEPT. OF FO	DRESTRY		
	55-0000-27101	Revenue	2018	\$360.82
			2017	\$35.05
			2016	\$18.65
			2015	\$17.46
			2014	\$0.05
			2013	(\$0.25)
			2012	\$0.03
			2011	\$0.08
			2008	\$0.01
			2005	\$0.01
			2002	\$0.01
			1994	(\$0.25)
			1993	(\$0.07)
	55-0000-27102	Interest Revenue	2018	\$6.35
			2017	\$3.64
			2016	\$3.58
			2015	\$4.34
			2014	\$0.11
			2013	\$0.04
			2012	\$0.01
			2011	\$0.05
			2005	\$0.01
			2002	\$0.02
	55-0000-27103	Refund Interest Revenue	2019	(\$4.07)
			Fund Total:	\$445.68
55	5-0001 OREGON DEPT. OF FO	DRESTRY		
	55-0001-27101	Revenue	2018	\$436.70
			2017	\$36.22
			2016	\$19.64
			2015	\$18.87
			2014	\$0.05
			2013	(\$0.25)
			2012	\$0.03
			2011	\$0.09
			2008	\$0.01
			2005	\$0.01
			2002	\$0.01
	55-0001-27102	Interest Revenue	2018	\$7.67
			2017	\$3.75
			2016	\$3.79
			2015	\$4.71
			2014	\$0.13
			2013	\$0.04
			2012	\$0.01
			2011	\$0.05
			2005	\$0.01
			2002	\$0.02
	55-0001-27103	Refund Interest Revenue	2019	(\$4.42)
			Fund Total:	\$527.14
55	5-0002 OREGON DEPT. OF FO			
	55-0002-27101	Revenue	2018	\$527.32
				_



District Fund	d Account	Description	Year	Period Revenue
	55-0002-27101	Revenue	2017	\$72.57
			2016	\$37.68
			2015	\$34.86
			2014	\$0.07
			2013	(\$0.43
			2012	\$0.06
			2011	\$0.16
			2008	\$0.01
			2007	\$0.01
			2005	\$0.01
			2002	\$0.03
			2001	\$0.01
	55-0002-27102	Interest Revenue	2018	\$9.28
			2017	\$7.55
			2016	\$7.26
			2015	\$8.67
			2014	\$0.24
			2013	\$0.05
			2012	\$0.03
			2011	\$0.08
			2007	\$0.01
			2005	\$0.02 \$0.03
			2002	\$0.03 \$0.01
	55-0002-27103	Refund Interest Revenue	2001 2019	\$0.01 (\$7.53
	33-0002-27 103	Refulld litterest Revenue		
55-0	003 OREGON DEPT. OF FORESTR	Y	Fund Total:	\$698.06
00 0	55-0003-27101	Revenue	2018	\$699.43
			2017	\$89.26
			2016	\$48.40
			2015	\$44.27
			2014	\$0.10
			2013	(\$0.57
			2012	\$0.08
			2011	\$0.2
			2008	\$0.02
			2007	\$0.0
			2005	\$0.02
			2002	\$0.03
			2001	\$0.0
	55-0003-27102	Interest Revenue	2018	\$12.30
			2017	\$9.27
			2016	\$9.34
			2015	\$11.04
			2015 2014	\$11.04 \$0.29
			2015 2014 2013	\$11.04 \$0.29 \$0.06
			2015 2014 2013 2012	\$11.04 \$0.29 \$0.06 \$0.03
			2015 2014 2013 2012 2011	\$11.0 \$0.2 \$0.0 \$0.0 \$0.1
			2015 2014 2013 2012 2011 2008	\$11.0 \$0.2 \$0.0 \$0.0 \$0.1 \$0.0
			2015 2014 2013 2012 2011 2008 2007	\$11.0 \$0.2 \$0.0 \$0.0 \$0.1 \$0.0 \$0.0
			2015 2014 2013 2012 2011 2008 2007 2005	\$11.04 \$0.22 \$0.00 \$0.01 \$0.01 \$0.00 \$0.00
			2015 2014 2013 2012 2011 2008 2007 2005 2002	\$11.04 \$0.29 \$0.06 \$0.03 \$0.12 \$0.01 \$0.02 \$0.02
	55-0003-27103	Refund Interest Revenue	2015 2014 2013 2012 2011 2008 2007 2005	\$11.04 \$0.29 \$0.06 \$0.03 \$0.12 \$0.01 \$0.01



Run: 6/18/2019 8:02:18 AM

LANE COUNTY

Fund Revenue Distribution For Period From 06-01-2019 To 06-15-2019

District	Fund	Account	Description	Year	Period Revenue
				Fund Total:	\$914.24
				District Total:	\$2,585.12
				Totals by Year: 2019	(\$25.59)
				2018	\$2,059.87
				2017	\$257.31
				2016	\$148.34
				2015	\$144.22
				2014	\$1.04
				2013	(\$1.31)
				2012	\$0.28
				2011	\$0.84
				2008	\$0.06
				2007	\$0.04
				2005	\$0.11
				2002	\$0.19
				2001	\$0.04
				1994	(\$0.25)

(\$0.07)

Page 3

1993

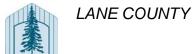


District	Fund	Account	Description		Year	Period Revenue
PLEASA	NT HILL	RURAL FIRE PROTECTION DIST				_
	60-6048	B PLEASANT HILL RFPD				
		60-6048-27101	Revenue		2018	\$498.15
					2017	\$62.24
					2016	\$32.42
					2015	\$30.31
					2014	\$0.06
					2013	(\$0.38)
					2012	\$0.04
					2011	\$0.14
					2008	\$0.01
					2007	\$0.01
					2005	\$0.01
					2002	\$0.02
					1994	(\$0.06)
		00 00 10 07100	Laternal Davison		1993	(\$0.01)
		60-6048-27102	Interest Revenue		2018	\$8.78
					2017	\$6.47
					2016	\$6.23
					2015	\$7.53
					2014	\$0.21
					2013	\$0.05
					2012 2011	\$0.02 \$0.07
					2005	\$0.07 \$0.01
					2003	\$0.01
					2002	\$0.02 \$0.01
		60-6048-27103	Refund Interest Revenue		2019	(\$6.56)
		00-0040-27 103	Refulld litterest Revenue			(ψ0.50)
				Fund	l Total:	\$645.80
				Distric	t Total:	\$645.80
				Totals by Year:	2019	(\$6.56)
					2018	\$506.93
					2017	\$68.71
					2016	\$38.65
					2015	\$37.84
					2014	\$0.27
					2013	(\$0.33)
					2012	\$0.06
					2011	\$0.21
					2008	\$0.01
					2007	\$0.01
						\$0.01
					2005	
					2002	\$0.04
					2001	\$0.01
					1994	(\$0.06)
					1993	(\$0.01)

Page 1

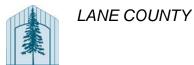


District	Fund	Account	Description	Year	Period Revenue
SANTA		RURAL FIRE PROTECTION DIST			
	60-6052				
		60-6052-27101	Revenue	2018	\$1,330.54
				2017	\$163.16
				2016	\$86.24
				2015	\$80.68
				2014	\$0.13
				2013	(\$1.11)
				2012 2011	\$0.14 \$0.39
					\$0.39 \$0.02
				2008 2007	\$0.02 \$0.01
				2007	\$0.02
				2003	\$0.02 \$0.04
				2002	\$0.04
				1994	(\$0.14)
				1993	(\$0.03)
		60-6052-27102	Interest Revenue	2018	\$23.37
		00 0002 27 102	merest revende	2017	\$16.96
				2016	\$16.60
				2015	\$20.11
				2014	\$0.37
				2013	\$0.13
				2012	\$0.07
				2011	\$0.22
				2008	\$0.02
				2007	\$0.01
				2005	\$0.02
				2002	\$0.05
				2001	\$0.01
		60-6052-27103	Refund Interest Revenue	2019	(\$17.55)
				Fund Total:	\$1,720.49
				District Total:	\$1,720.49
				Totals by Year: 2019	(\$17.55)
				2018	\$1,353.91
				2017	\$180.12
				2016	\$102.84
				2015	\$100.79
				2014	\$0.50
				2013	(\$0.98)
				2012	\$0.21
				2012	\$0.61
				2008	\$0.04
				2007	\$0.04 \$0.02
				2005	\$0.04
				2002	\$0.09
				2001	\$0.02
				1994	(\$0.14)
				1993	(\$0.03)



District	Fund	Account	Description	Y	ear	Period Revenue
SIUSLA	W VALLE	Y FIRE & RESCUE				
	60-6056	SIUSLAW VALLEY FIRE & RESCUE				
		60-6056-27101	Revenue	20	018	\$2,468.04
				20	017	\$299.19
				20	016	\$157.97
				20	015	\$147.95
					014	\$0.32
					013	(\$1.51)
					012	\$0.19
					011	\$0.51
					800	\$0.03
					007	\$0.02
					005	\$0.04
					002	\$0.06
					001	\$0.01
					994	(\$0.07)
		00.0050.07400			993	(\$0.02)
		60-6056-27102	Interest Revenue		018	\$43.42
					017	\$31.11
					016	\$30.39
					015	\$36.85
					014 013	\$0.96 \$0.17
					013	\$0.09
					012	\$0.09 \$0.29
					800	\$0.29
					007	\$0.02
					005	\$0.04
					002	\$0.07
					002	\$0.02
		60-6056-27103	Refund Interest Revenue		019	(\$31.35)
		00 0000 27 100	rtorana mioroot rtovonao	Fund To	-	\$3,184.82
					_	
				District To	otai:	\$3,184.82
				Totals by Year: 20	019	(\$31.35)
				20	018	\$2,511.46
				20	017	\$330.30
				20	016	\$188.36
				20	015	\$184.80
				20	014	\$1.28
				20	013	(\$1.34)
					012	\$0.28
					011	\$0.80
					800	\$0.05
					007	\$0.03
					005	\$0.08
					002	\$0.13
					002	\$0.03
					994	(\$0.07)
					993	(\$0.07)
				1;	J3J	(φυ.υΖ)

Page 1



District	Fund	Account	Description		Year	Period Revenue
SOUTH	LANE CO	OUNTY FIRE & RESCUE				
	60-6065	SOUTH LANE COUNTY FIRE & RESC	UE			
		60-6065-27101	Revenue		2018	\$4,550.59
					2017	\$557.69
					2016	\$292.32
					2015	\$225.60
					2014	\$0.48
					2013	(\$2.72)
					2012	\$0.25
					2011	\$0.68
					2008	\$0.04
					2007	\$0.03
					2005	\$0.06
		60-6065-27102	Interest Revenue		2018	\$80.04
					2017	\$57.98
					2016	\$56.27
					2015 2014	\$56.18 \$1.45
					2014	\$1.45 \$0.31
					2013	\$0.31 \$0.12
					2012	\$0.12 \$0.38
					2008	\$0.04
					2007	\$0.02
					2005	\$0.06
		60-6065-27103	Refund Interest Revenue		2019	(\$54.11)
				Fund	l Total:	\$5,823.76
				Distric	t Total:	\$5,823.76
				Totals by Year:	2019	(\$54.11)
					2018	\$4,630.63
					2017	\$615.67
					2016	\$348.59
					2015	\$281.78
					2014	\$1.93
					2013	(\$2.41)
					2012	\$0.37
					2011	\$1.06
					2008	\$0.08
					2007	\$0.05
					2005	\$0.12

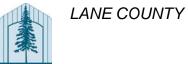
Page 1



District	Fund	Account	Description		Year	Period Revenue
SOUTHE	RN LAN	E COUNTY FIRE PROTECTION DIS				
	60-6064	SOUTHERN LANE COUNTY FIRE PR	OTECTION DISTRICT			
		60-6064-27101	Revenue		2002	\$0.03
					2001	\$0.01
					1994	(\$0.11)
					1993	(\$0.03)
		60-6064-27102	Interest Revenue		2002	\$0.04
					2001	\$0.01
				Fund	Total:	(\$0.05)
				District	Total:	(\$0.05)
				Totals by Year:	2002	\$0.07
					2001	\$0.02
					1994	(\$0.11)
					1993	(\$0.03)



District	Fund	Account	Description		Year	Period Revenue
SWISSH	OME DE	ADWOOD RURAL FIRE PROTECTION				
	60-6068	SWISSHOME DEADWOOD RFPD				
		60-6068-27101	Revenue		2018	\$74.84
					2017	\$9.24
					2016	\$4.89
					2015	\$4.55
					2014	\$0.01
					2013	(\$0.07)
					2012	\$0.01
					2011	\$0.02
					1994	(\$0.01)
		60-6068-27102	Interest Revenue		2018	\$1.31
					2017	\$0.95
					2016	\$0.94
					2015	\$1.12
					2014	\$0.03
					2013	\$0.01
			5.4.44		2011	\$0.01
		60-6068-27103	Refund Interest Revenue		2019	(\$0.97)
				Fund	l Total:	\$96.88
				District	t Total:	\$96.88
			To	otals by Year:	2019	(\$0.97)
					2018	\$76.15
					2017	\$10.19
					2016	\$5.83
					2015	\$5.67
					2014	\$0.04
					2013	(\$0.06)
					2012	\$0.01
					2011	\$0.03
					1994	(\$0.01)



District	Fund	Account	Description		Year	Period Revenue
UPPER	MCKENZ	IE RURAL FIRE PROTECTION DIS				
	60-6075	UPPER MCKENZIE RFPD				
		60-6075-27101	Revenue		2018	\$298.16
					2017	\$37.33
					2016	\$19.81
					2015	\$18.56
					2014	\$0.06
					2013	(\$0.23)
					2012	\$0.02
					2011	\$0.06
					2002	\$0.01
					1994	(\$0.02)
					1993	(\$0.01)
		60-6075-27102	Interest Revenue		2018	\$5.23
					2017	\$3.89
					2016	\$3.81
					2015	\$4.61
					2014	\$0.13
					2013	\$0.02
					2012	\$0.01
					2011	\$0.03
					2002	\$0.01
		60-6075-27103	Refund Interest Revenue		2019	(\$4.00)
				Fund	Total:	\$387.49
				District	Total:	\$387.49
				Totals by Year:	2019	(\$4.00)
					2018	\$303.39
					2017	\$41.22
					2016	\$23.62
					2015	\$23.17
					2014	\$0.19
					2013	(\$0.21)
					2012	\$0.03
					2012	\$0.09
					2002	\$0.02
					1994	(\$0.02)
					1993	(\$0.01)

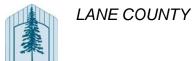


District	Fund	Account	Description	,	Year	Period Revenue
WILLAK		JRAL FIRE PROTECTION DIST				
	60-6080					
		60-6080-27101	Revenue		2018	\$724.56
					2017	\$88.66
					2016	\$46.73
					2015	\$43.97
					2014	\$0.09
					2013	(\$0.58)
					2012	\$0.08
					2011	\$0.21
					2008	\$0.01
					2007	\$0.01
					2005	\$0.02
					2002	\$0.03 \$0.04
					2001	\$0.01
					1994	(\$0.08)
		60 6000 27402	Interest Devenue		1993	(\$0.02)
		60-6080-27102	Interest Revenue		2018	\$12.75 \$9.23
					2017 2016	\$9.23 \$8.99
					2015	\$10.96
					2013	\$0.29
					2014	\$0.29
					2013	\$0.03
					2012	\$0.03
					2008	\$0.02
					2007	\$0.02
					2005	\$0.02
					2002	\$0.04
					2001	\$0.01
		60-6080-27103	Refund Interest Revenue		2019	(\$9.58)
				Fund 1	Total:	\$936.65
				District 1	Total:	\$936.65
				Totals by Year:	2019	(\$9.58)
				-	2018	\$737.31
					2017	\$97.89
					2016	\$55.72
					2015	\$54.93
					2014	\$0.38
					2013	(\$0.52)
					2013	\$0.11
					2012	\$0.11
						\$0.33 \$0.03
					2008	
					2007	\$0.02
					2005	\$0.04
					2002	\$0.07
					2001	\$0.02
					1994	(\$0.08)
					1993	(\$0.02)



Run: 6/18/2019 8:02:18 AM

District	Fund	Account	Description		Year	Period Revenue
ZUMWA	LT RURA	AL FIRE PROTECTION DISTRICT				
	60-6084	ZUMWALT RFPD				
		60-6084-27101	Revenue		2018	\$406.88
					2017	\$49.48
					2016	\$26.81
					2015	\$23.96
					2014	\$0.05
					2013	(\$0.28)
					2012	\$0.03
					2011	\$0.09
					2008	\$0.01
					2005	\$0.01
					2002 1994	\$0.02 (\$0.05)
					1994	(\$0.03)
		60-6084-27102	Interest Revenue		2018	\$7.14
		00-0004-27 102	interest Nevende		2017	\$5.15
					2016	\$5.17
					2015	\$5.99
					2014	\$0.14
					2013	\$0.04
					2012	\$0.02
					2011	\$0.06
					2005	\$0.01
					2002	\$0.02
		60-6084-27103	Refund Interest Revenue		2019	(\$5.27)
				Fund	d Total:	\$525.47
				Distric	t Total:	\$525.47
				Totals by Year:	2019	(\$5.27)
					2018	\$414.02
					2017	\$54.63
					2016	\$31.98
					2015	\$29.95
					2014	\$0.19
					2013	(\$0.24)
					2012	\$0.05
					2011	\$0.15
					2008	\$0.01
					2005	\$0.02
					2002	\$0.04
					1994	(\$0.05)
				1	1993	(\$0.01)



Run: 6/18/2019 8:02:18 AM

District	Fund	Account	Description		Year	Period Revenue
FERN R	IDGE LIB	RARY DISTRICT				
	69-6925	FERN RIDGE LIBRARY DISTRICT				
		69-6925-27101	Revenue		2018	\$858.89
					2017	\$105.32
					2016	\$47.21
					2015	\$43.17
					2014	\$0.09
					2013	(\$0.49)
					2012	\$0.07
					2011	\$0.19
					2008	\$0.01
					2007	\$0.01
					2005	\$0.01
					2002	\$0.02
					2001	\$0.01
					1994	(\$0.05)
		69-6925-27102	Interest Revenue		2018	\$15.10
					2017	\$10.94
					2016	\$9.10
					2015	\$10.76
					2014	\$0.29 \$0.05
					2013	
					2012 2011	\$0.03 \$0.10
					2008 2007	\$0.01 \$0.01
					2007	\$0.02
					2003	\$0.02
					2002	\$0.03
		69-6925-27103	Refund Interest Revenue		2019	(\$9.96)
		00 0020 27 100	residing interest revenue	_	_	 -
					d Total:	\$1,090.95
				Distric	t Total:	\$1,090.95
				Totals by Year:	2019	(\$9.96)
					2018	\$873.99
					2017	\$116.26
					2016	\$56.31
					2015	\$53.93
					2014	\$0.38
					2013	(\$0.44)
					2012	\$0.10
					2011	\$0.29
					2008	\$0.02
					2007	\$0.02
					2007	\$0.02
					2002	\$0.05
					2001	\$0.02
				1	1994	(\$0.05)




District	Fund	Account	Description	Year	Period Revenue
LANE LI	BRARY I	DISTRICT			
	69-6950				
		69-6950-27101	Revenue	2018	\$535.12
				2017	\$64.44
				2016	\$33.80
				2015	\$31.38
				2014	\$0.07
				2013	(\$0.39)
				2012	\$0.05
				2011	\$0.14
				2008	\$0.01
				2007	\$0.01
				2005	\$0.01
		69-6950-27102	Interest Revenue	2018	\$9.43
				2017	\$6.71
				2016	\$6.52
				2015	\$7.81
				2014	\$0.21
				2013	\$0.04
				2012	\$0.02
				2011	\$0.08
		00.0050.07400	B (11) 1B	2005	\$0.01
		69-6950-27103	Refund Interest Revenue	2019	(\$6.86)
				Fund Total:	\$688.61
				District Total:	\$688.61
				Totals by Year: 2019	(\$6.86)
				2018	\$544.55
				2017	\$71.15
				2016	\$40.32
				2015	\$39.19
				2014	\$0.28
				2013	(\$0.35)
				2012	\$0.07
				2012	\$0.22
				2008	\$0.22
				2007	\$0.01
				2007	\$0.01
				2005	Φ0.02



District	Fund	Account	Description	Year	Period Revenue
SIUSLA		C LIBRARY DISTRICT			
	69-6975				
		69-6975-27101	Revenue	2018	\$1,235.63
				2017	\$151.04
				2016	\$79.50
				2015	\$74.49
				2014	\$0.15
				2013	(\$0.93)
				2012	\$0.12
				2011	\$0.34
				2008	\$0.02
				2007	\$0.02
				2005	\$0.04
				2002	\$0.06
				2001	\$0.01
				1994	(\$0.16)
		00 0075 07400	Latera de Barra de la constanta de la constant	1993	(\$0.02)
		69-6975-27102	Interest Revenue	2018	\$21.73
				2017	\$15.72
				2016	\$15.32
				2015	\$18.55
				2014	\$0.49
				2013	\$0.11
				2012	\$0.06
				2011	\$0.19
				2008	\$0.02
				2007	\$0.01
				2005	\$0.04
				2002	\$0.07
		00 0075 07400	B (11) 1B	2001	\$0.02
		69-6975-27103	Refund Interest Revenue	2019	(\$16.20)
				Fund Total	
				District Total	\$1,596.44
				Totals by Year: 2019	(\$16.20)
				2018	\$1,257.36
				2017	
				2016	\$94.82
				2015	\$93.04
				2014	\$0.64
				2013	(\$0.82)
				2012	\$0.18
				2011 2008	\$0.53 \$0.04
				2007	\$0.03
				2005	\$0.08
				2002	\$0.13
				2001	\$0.03
				1994	(\$0.16)
				1993	(\$0.02)



District	Fund	Account	Description	Year	Period Revenue
RIVER R		RK & RECREATION DIST			
	70-7010		RECREATION DISTRICT	22.12	
		70-7010-27101	Revenue	2018	\$2,431.50
				2017	\$296.12
				2016	\$156.88
				2015	\$147.04
				2014	\$0.35 (\$2.04)
				2013 2012	(\$2.01) \$0.26
				2012	\$0.26 \$0.71
				2008	\$0.71
				2007	\$0.04
				2005	\$0.06
				2002	\$0.11
				2001	\$0.02
				1994	(\$0.31)
				1993	(\$0.08)
		70-7010-27102	Interest Revenue	2018	\$42.76
				2017	\$30.78
				2016	\$30.20
				2015	\$36.63
				2014	\$1.05
				2013	\$0.23
				2012	\$0.12
				2011	\$0.39
				2008	\$0.04
				2007	\$0.02
				2005	\$0.06
				2002	\$0.14
				2001	\$0.03
		70-7010-27103	Refund Interest Revenue	2019	(\$32.41)
				Fund Total:	\$3,140.76
				District Total:	\$3,140.76
				Totals by Year: 2019	(\$32.41)
				2018	\$2,474.26
				2017	\$326.90
				2016	\$187.08
				2015	\$183.67
				2014	\$1.40
				2013	(\$1.78)
				2012	\$0.38
				2011	\$1.10
				2008	\$0.08
				2007	\$0.05
				2007	\$0.12
				2003	\$0.12 \$0.25
				2002	\$0.25 \$0.05
				1994	(\$0.31)
				1993	(\$0.08)



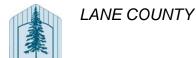
District	Fund	Account	Description	Year	Period Revenue
WILLAM		PARK & RECREATION DISTRICT			
	70-7020				•=
		70-7020-27101	Revenue	2018	\$14,374.81
				2017	\$1,766.39
				2016	\$940.55
				2015	\$876.78
				2014	\$1.97
				2013	(\$11.47)
				2012	\$1.24 \$3.37
				2011	
				2008 2007	\$0.24 \$0.16
				2007	\$0.16
				2003	\$0.59
				2002	\$0.13
				1994	(\$1.59)
				1993	(\$0.37)
		70-7020-27102	Interest Revenue	2018	\$252.80
		10 1020 21 102	merest revenue	2017	\$183.61
				2016	\$181.06
				2015	\$218.38
				2014	\$6.00
				2013	\$1.33
				2012	\$0.60
				2011	\$1.88
				2008	\$0.19
				2007	\$0.13
				2005	\$0.35
				2002	\$0.72
				2001	\$0.17
		70-7020-27103	Refund Interest Revenue	2019	(\$191.45)
				Fund Total:	\$18,608.92
				District Total:	\$18,608.92
				Totals by Year: 2019	(\$191.45)
				2018	\$14,627.61
				2017	\$1,950.00
				2016	\$1,121.61
				2015	\$1,095.16
				2014	\$7.97
				2013	(\$10.14)
				2012	\$1.84
				2011	\$5.25
				2008	\$0.43
				2007	\$0.29
				2005	\$0.70
				2002	\$1.31
				2001	\$0.30
				1994	(\$1.59)
				1993	(\$0.37)
				1993	(φυ.37)



District	Fund	Account	Description	Year	Period Revenue
ALSEA S	SCHOOL	DISTRICT 7J			
	45-4114	ALSEA SCHOOL DISTRICT 7J			
		45-4114-27101	Revenue	2018	\$12.21
				2017	\$1.51
				2016	\$0.78
				2015	\$0.73
				2014	\$0.01
				2013	(\$0.01)
		45-4114-27102	Interest Revenue	2018	\$0.33
				2017	\$0.24
				2016	\$0.23
				2015	\$0.30
		45-4114-27103	Refund Interest Revenue	2019	(\$0.15)
				Fund Total:	\$16.18
				District Total:	\$16.18
			Totals	s by Year: 2019	(\$0.15)
				2018	\$12.54
				2017	\$1.75
				2016	\$1.01
				2015	\$1.03
				2014	\$0.01
				2013	(\$0.01)



District	Fund	Account	Description	Year	Period Revenue
BETHEL	SCHOOL	L DISTRICT 52			
	45-4052	BETHEL SCHOOL DISTRICT 52			
		45-4052-27101	Revenue	2018	\$20,271.22
				2017	\$2,434.24
				2016	\$1,247.60
				2015	\$1,559.61
				2014	\$3.33
				2013	(\$18.80)
				2012	\$2.49
				2011	\$6.76
				2008	\$0.54
				2007	\$0.33
				2005	\$0.70
				2002	\$1.19
				2001	\$0.26
				1994	(\$2.94)
				1993	(\$0.83)
		45-4052-27102	Interest Revenue	2018	\$550.08
				2017	\$390.41
				2016	\$370.57
				2015	\$599.34
				2014	\$14.05
				2013	\$3.33
				2012	\$1.86
				2011	\$5.82
				2008	\$0.61
				2007	\$0.41
				2005	\$1.07
				2002	\$2.24
				2001	\$0.51
		45-4052-27103	Refund Interest Revenue	2019	(\$297.00)
				Fund Total:	\$27,149.00
	47-4521	BETHEL SCHOOL DISTRICT 52 BON	D		
		47-4521-27101	Revenue	2018	\$6,273.67
				2017	\$777.80
				2016	\$403.12
		47-4521-27102	Interest Revenue	2018	\$170.25
				2017	\$124.75
				2016	\$119.73
		47-4521-27103	Refund Interest Revenue	2019	(\$41.89)
				Fund Total:	\$7,827.43



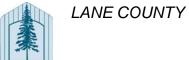
District Fund Account Description Year **Period Revenue** \$34,976.43 **District Total:** 2019 (\$338.89) Totals by Year: 2018 \$27,265.22 2017 \$3,727.20 2016 \$2,141.02 2015 \$2,158.95 2014 \$17.38 2013 (\$15.47) 2012 \$4.35 2011 \$12.58 2008 \$1.15 2007 \$0.74 2005 \$1.77 2002 \$3.43 2001 \$0.77

1994

1993

(\$2.94)

(\$0.83)



Run: 6/18/2019 8:02:18 AM

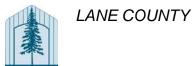
Fund Revenue Distribution For Period From 06-01-2019 To 06-15-2019

District	Fund	Account	Description		Year	Period Revenue
BLACHL	Y SCHO	OL DISTRICT 90				
	45-4090	BLACHLY SCHOOL DISTRICT				
		45-4090-27101	Revenue		2018	\$377.04
					2017	\$46.19
					2016	\$24.37
					2015	\$22.93
					2014	\$0.06
					2013	(\$0.26)
					2012	\$0.03
					2011	\$0.09
					2008	\$0.01
					2005	\$0.01
					2002	\$0.02
					1994	(\$0.08)
					1993	(\$0.02)
		45-4090-27102	Interest Revenue		2018	\$10.24
					2017	\$7.39
					2016	\$7.24
					2015	\$8.83
					2014	\$0.21
					2013	\$0.05
					2012	\$0.02
					2011	\$0.08
					2007	\$0.01
					2005	\$0.02
					2002	\$0.03
					2001	\$0.01
		45-4090-27103	Refund Interest Revenue		2019	(\$4.92)
				Fund	l Total:	\$499.60
				Distric	t Total:	\$499.60
				Totals by Year:	2019	(\$4.92)
					2018	\$387.28
					2017	\$53.58
					2016	\$31.61
					2015	\$31.76
					2014	\$0.27
					2013	(\$0.21)
					2012	\$0.05
					2012	\$0.03 \$0.17
					2008	\$0.01
					2007	\$0.01
					2005	\$0.03
					2002	\$0.05
					2001	\$0.01
					1994	(\$0.08)
					1993	(\$0.02)

Page 1



District	Fund	Account	Description	Year	Period Revenue
CRESW	ELL SCH	OOL DISTRICT 40			
	45-4040	CRESWELL SCHOOL DISTRICT 40			
		45-4040-27101	Revenue	2018	\$6,346.71
				2017	\$773.79
				2016	\$452.27
				2015	\$422.78
				2014	\$0.92
				2013	(\$5.26)
				2012	\$0.70
				2011	\$1.90
				2008	\$0.13
				2007	\$0.08
				2005	\$0.14
				2002	\$0.23
				2001	\$0.05
				1994	(\$0.51)
				1993	(\$0.15)
		45-4040-27102	Interest Revenue	2018	\$172.22
				2017	\$124.09
				2016	\$134.36
				2015	\$162.48
				2014	\$3.91 \$0.93
				2013 2012	\$0.93 \$0.52
				2012	\$0.52 \$1.65
				2008	\$1.65 \$0.15
				2007	\$0.10
				2007	\$0.10
				2002	\$0.44
				2002	\$0.10
		45-4040-27103	Refund Interest Revenue	2019	(\$88.81)
		10 10 10 27 100	rtordina interest rtovorido	Fund Total:	\$8,506.14
				District Total:	\$8,506.14
				Totals by Year: 2019	(\$88.81)
				2018	\$6,518.93
				2017	\$897.88
				2016	\$586.63
				2015	\$585.26
				2014	\$4.83
				2013	(\$4.33)
				2012	\$1.22
				2011	\$3.55
				2008	\$0.28
				2007	\$0.18
				2005	\$0.36
				2002	\$0.67
				2001	\$0.15
				1994	(\$0.51)
				1993	(\$0.15)



District	Fund	Account	Description	Year	Period Revenue
CROW-A		ATE-LORANE SCHOOL DISTRICT 66			
	45-4066				
		45-4066-27101	Revenue	2018	\$2,138.04
				2017	\$250.85
				2016	\$112.44
				2015	\$101.78
				2014	\$0.21
				2013	(\$1.20)
				2012 2011	\$0.16 \$0.48
				2008	\$0.48 \$0.03
				2007	\$0.03 \$0.02
				2007	\$0.02
				2002	\$0.09
				2001	\$0.02
				1994	(\$0.27)
				1993	(\$0.09)
		45-4066-27102	Interest Revenue	2018	\$58.03
		.0 .000 101		2017	\$40.26
				2016	\$33.40
				2015	\$39.12
				2014	\$0.90
				2013	\$0.22
				2012	\$0.12
				2011	\$0.41
				2008	\$0.04
				2007	\$0.03
				2005	\$0.07
				2002	\$0.17
				2001	\$0.04
		45-4066-27103	Refund Interest Revenue	2019	(\$23.93)
				Fund Total:	\$2,751.49
				District Total:	\$2,751.49
				Totals by Year: 2019	(\$23.93)
				2018	\$2,196.07
				2017	\$291.11
				2016	\$145.84
				2015	\$140.90
				2014	\$1.11
				2013	(\$0.98)
				2012	\$0.28
				2011	\$0.89
				2008	\$0.07
				2007	\$0.05
				2005	\$0.12
				2002	\$0.26
				2002	\$0.06
				1994	(\$0.27)
				1993	(\$0.09)



District	Fund	Account	Description	Year	Period Revenue
EUGENE	SCHOO	L DISTRICT 4J			
	45-4004	EUGENE SCHOOL DISTRICT 4J			
		45-4004-27101	Revenue	2018	\$141,921.67
				2017	\$16,936.85
				2016	\$8,745.82
				2015	\$8,116.10
				2014	\$17.18
				2013	(\$95.61)
				2012	\$11.68
				2011	\$33.52
				2008	\$2.47
				2007	\$1.60
				2005	\$3.36
				2002	\$5.13
				2001	\$1.04
				1994	(\$14.81)
		45 4004 07400	Latera et Danie en	1993	(\$4.32)
		45-4004-27102	Interest Revenue	2018	\$3,851.27
				2017	\$2,716.40
				2016	\$2,597.77
				2015	\$3,118.88
				2014	\$72.57 \$46.00
				2013 2012	\$16.99 \$8.70
				2012	\$8.70 \$28.86
				2008	\$2.92
				2008	\$2.92
				2007	\$5.17
				2002	\$9.67
				2001	\$2.02
		45-4004-27103	Refund Interest Revenue	2019	(\$1,776.51)
				Fund Total:	\$186,338.40
				District Total:	\$186,338.40
				Totals by Year: 2019	(\$1,776.51)
				2018	\$145,772.94
				2017	\$19,653.25
				2016	\$11,343.59
				2015	\$11,234.98
				2014	\$89.75
				2013	(\$78.62)
				2012	\$20.38
				2011	\$62.38
				2008	\$5.39
				2007	\$3.61
				2007	\$8.53
				2002	\$14.80
				2001	\$3.06
				1994	(\$14.81)
				1993	(\$4.32)

Page 1



District	Fund	Account	Description		Year	Period Revenue
FERN R	IDGE SCH	HOOL DISTRICT 28J				
	45-4028	FERN RIDGE SCHOOL DISTRICT 28J				
		45-4028-27101	Revenue		2018	\$8,039.17
					2017	\$977.44
					2016	\$508.25
					2015	\$475.64
					2014	\$1.01
					2013	(\$5.82)
					2012	\$0.76
					2011	\$2.08
					2008	\$0.14
					2007	\$0.09
					2005	\$0.19
					2002	\$0.29
					2001	\$0.07
					1994	(\$0.75)
		45,4000,07400	Laterant Davis and		1993	(\$0.23)
		45-4028-27102	Interest Revenue		2018	\$218.16
					2017	\$156.76
					2016	\$150.95
					2015 2014	\$182.76 \$4.27
					2014	\$4.27 \$1.03
					2013	\$1.03 \$0.55
					2012	\$0.55 \$1.79
					2008	\$0.16
					2007	\$0.10
					2007	\$0.29
					2002	\$0.56
					2001	\$0.13
		45-4028-27103	Refund Interest Revenue		2019	(\$103.52)
				Fund	l Total:	\$10,612.33
				Distric	t Total:	\$10,612.33
				Totals by Year:	2019	(\$103.52)
				,	2018	\$8,257.33
					2017	\$1,134.20
					2016	\$659.20
					2015	\$658.40
					2014	\$5.28
					2013	(\$4.79)
					2012	\$1.31
					2012	\$3.87
					2008	\$0.30
					2007	\$0.20 \$0.48
					2005	\$0.48 \$0.85
					2002	\$0.85
					2001	\$0.20
					1994	(\$0.75)
					1993	(\$0.23)




District	Fund	Account	Description		Year	Period Revenue			
HARRIS	HARRISBURG SCHOOL DISTRICT 7								
	45-4055	HARRISBURG SCHOOL DISTRICT/WY	/ATT						
		45-4055-27101	Revenue		1994	(\$0.02)			
					1993	(\$0.01)			
				Func	I Total:	(\$0.03)			
	45-4155	HARRISBURG SCHOOL DISTRICT				(40.00)			
		45-4155-27101	Revenue		2018	\$290.83			
					2017	\$34.22			
					2016	\$18.07			
					2015	\$17.35			
					2014	\$0.05			
					2013	(\$0.21)			
					2012	\$0.03			
					2011	\$0.07			
					2005	\$0.01			
					2002	\$0.01			
					1994	(\$0.02)			
		45 4455 07400			1993	(\$0.01)			
		45-4155-27102	Interest Revenue		2018	\$7.88			
					2017	\$5.49			
					2016 2015	\$5.37 \$6.68			
					2015	\$0.00 \$0.16			
					2014	\$0.04			
					2013	\$0.02			
					2011	\$0.07			
					2005	\$0.01			
					2002	\$0.02			
					2001	\$0.01			
		45-4155-27103	Refund Interest Revenue		2019	(\$3.71)			
				Fund	l Total:	\$382.44			
				Distric	t Total:	\$382.41			
				Totals by Year:	2019	(\$3.71)			
					2018	\$298.71			
					2017	\$39.71			
					2016	\$23.44			
					2015	\$24.03			
					2014	\$0.21			
					2013	(\$0.17)			
					2012	\$0.05			
					2011	\$0.14			
					2005	\$0.02			
					2002	\$0.03			
					2001	\$0.01			
					1994	(\$0.04)			
					1993	(\$0.02)			



District	Fund	Account	Description	Year	Period Revenue
JUNCTI		SCHOOL DISTRICT 69			
	45-4069				
		45-4069-27101	Revenue	2018	\$8,781.63
				2017	\$1,064.28
				2016	\$556.50
				2015	\$382.91
				2014	\$0.82
				2013	(\$4.50)
				2012	\$0.59 \$1.61
				2011	
				2008 2007	\$0.11 \$0.07
				2007	\$0.07 \$0.15
				2003	\$0.15 \$0.31
				2002	\$0.07
				1994	(\$1.20)
				1993	(\$0.30)
		45-4069-27102	Interest Revenue	2018	\$238.30
		40 4000 27 102	interest revenue	2017	\$170.69
				2016	\$165.29
				2015	\$147.16
				2014	\$3.46
				2013	\$0.80
				2012	\$0.44
				2011	\$1.39
				2008	\$0.13
				2007	\$0.09
				2005	\$0.23
				2002	\$0.59
				2001	\$0.14
		45-4069-27103	Refund Interest Revenue	2019	(\$98.20)
				Fund Total:	\$11,413.56
				District Total:	\$11,413.56
				Totals by Year: 2019	(\$98.20)
				2018	\$9,019.93
				2017	\$1,234.97
				2016	\$721.79
				2015	\$530.07
				2014	\$4.28
				2013	(\$3.70)
				2012	\$1.03
				2011	\$3.00
				2008	\$3.00 \$0.24
				2007	\$0.16
				2005	\$0.38
				2002	\$0.90
				2001	\$0.21
				1994	(\$1.20)
				1993	(\$0.30)



District	Fund	Account	Description	Year	Period Revenue
LANE C	OMMUNI	TY COLLEGE			
	48-4180	LANE COMMUNITY COLLEGE			
		48-4180-27101	Revenue	2018	\$34,824.78
				2017	\$4,235.19
				2016	\$2,200.31
				2015	\$2,002.06
				2014	\$4.50
				2013	(\$25.60)
				2012	\$3.36
				2011	\$9.32
				2008	\$0.63
				2007	\$0.39
				2005	\$0.87
				2002	\$1.41
				2001	\$0.30
				1994	(\$3.79)
		40, 4400, 07400	Interest Davisson	1993	(\$1.13)
		48-4180-27102	Interest Revenue	2018	\$945.03
				2017 2016	\$679.26 \$653.56
				2015	\$769.35
				2013	\$19.00
				2013	\$4.54
				2013	\$2.49
				2012	\$8.04
				2008	\$0.72
				2007	\$0.49
				2005	\$1.34
				2002	\$2.66
				2001	\$0.60
		48-4180-27103	Refund Interest Revenue	2019	(\$445.79)
				Fund Total:	\$45,893.89
				District Total:	\$45,893.89
				Totals by Year: 2019	(\$445.79)
				2018	\$35,769.81
				2017	\$4,914.45
				2016	\$2,853.87
				2015	\$2,771.41
				2014	\$23.50
				2013	(\$21.06)
				2012	\$5.85
				2011	\$17.36
				2008	\$1.35
				2007	\$0.88
				2005	\$2.21
				2002	\$4.07
				2002	\$0.90
				1994	(\$3.79)
				1993	(\$1.13)



District	Fund	Account	Description	Year	Period Revenue
LANE E		ON SERVICE DISTRICT			
	05-0000				
		05-0000-27101	Revenue	2018	\$9,134.51
				2017	\$1,108.78
				2016	\$578.67
				2015	\$540.74
				2014	\$1.17
				2013	(\$6.54)
				2012	\$0.86
				2011	\$2.34
				2008	\$0.16
				2007	\$0.10
				2005	\$0.22
				2002	\$0.36
				2001	\$0.08
				1994	(\$1.36)
		05 0000 07400	Leterant Davis	1993	(\$0.41)
		05-0000-27102	Interest Revenue	2018	\$247.88
				2017	\$177.82
				2016	\$171.86
				2015	\$207.78
				2014	\$4.88
				2013	\$1.16
				2012	\$0.64
				2011	\$2.02
				2008	\$0.19
				2007	\$0.13
				2005	\$0.34
				2002	\$0.67
		05 0000 07400	5 (11 () 5	2001	\$0.15
		05-0000-27103	Refund Interest Revenue	2019	(\$117.49)
				Fund Total:	\$12,057.71
				District Total:	\$12,057.71
				Totals by Year: 2019	(\$117.49)
				2018	\$9,382.39
				2017	\$1,286.60
				2016	\$750.53
				2015	\$748.52
				2014	\$6.05
				2013	(\$5.38)
				2012	\$1.50
				2012	\$4.36
				2011	\$4.36 \$0.35
				2007	\$0.23
				2005	\$0.56
				2002	\$1.03
				2001	\$0.23
				1994	(\$1.36)
				1993	(\$0.41)



District	Fund	Account	Description		Year	Period Revenue
LINCOLI	N COUNT	Y SCHOOL DISTRICT 143				_
	45-4143	LINCOLN COUNTY SCHOOL DISTRIC	Т			
		45-4143-27101	Revenue		2018	\$309.79
					2017	\$37.65
					2016	\$19.84
					2015	\$18.86
					2014	\$0.05
					2013	(\$0.23)
					2012	\$0.03
					2011	\$0.08
					2008	\$0.01
					2005	\$0.01
					2002	\$0.01
					1994	(\$0.04)
					1993	(\$0.01)
		45-4143-27102	Interest Revenue		2018	\$8.41
					2017	\$6.05
					2016	\$5.90
					2015	\$7.24
					2014	\$0.17
					2013	\$0.05
					2012	\$0.02
					2011	\$0.08
					2005	\$0.01
					2002	\$0.02
			5.4.4.4.5.5		2001	\$0.01
		45-4143-27103	Refund Interest Revenue		2019	(\$4.05)
	45-4165	LINCOLN COUNTY SCHOOL DISTRIC	T 165	Fund	l Total:	\$409.96
	45-4165	45-4165-27101	Revenue		1994	(\$0.01)
		10 1100 21 101	rtovondo	From J	_	
				Fund	l Total:	(\$0.01)
				District	Total:	\$409.95
				Totals by Year:	2019	(\$4.05)
					2018	\$318.20
					2017	\$43.70
					2016	\$25.74
					2015	\$26.10
					2014	\$0.22
					2013	(\$0.18)
					2012	\$0.05
					2011	\$0.16
					2008	\$0.01
					2005	\$0.02
					2003	\$0.02
						\$0.03 \$0.01
					2001	
					1994	(\$0.05)
					1993	(\$0.01)



District	Fund	Account	Description		Year	Period Revenue
LINN-BE	NTON-LI	NCOLN ESD				
	45-4170	LINN-BENTON-LINCOLN ESD				
		45-4170-27101	Revenue		2018	\$37.14
					2017	\$4.54
					2016	\$2.38
					2015	\$2.25
					2014	(\$0.01)
					2013	(\$0.03)
					2011	\$0.01
					1994	(\$0.01)
		45-4170-27102	Interest Revenue		2018	\$1.00
					2017	\$0.72
					2016	\$0.73
					2015	\$0.87
					2014	\$0.01
					2011	\$0.01
		45-4170-27103	Refund Interest Revenue		2019	(\$0.49)
				Fund	d Total:	\$49.12
				Distric	t Total:	\$49.12
				Totals by Year:	2019	(\$0.49)
					2018	\$38.14
					2017	\$5.26
					2016	\$3.11
					2015	\$3.12
					2014	\$0.00
					2013	(\$0.03)
					2011	\$0.02
					1994	(\$0.01)




District Fund	d Account	Description	Year	Period Revenue
LOWELL SCH	IOOL DISTRICT 71			
45-4	071 LOWELL SCHOOL DISTRICT 71			
	45-4071-27101	Revenue	2018	\$1,785.66
			2017	\$178.94
			2016	\$88.59
			2015	\$81.57
			2014	\$0.17
			2013	(\$0.98)
			2012	\$0.13
			2011	\$0.37
			2008	\$0.02
			2007	\$0.02
			2005	\$0.03
			2002	\$0.06 \$0.01
			2001 1994	\$0.01 (\$0.10)
			1994	(\$0.19) (\$0.05)
	45-4071-27102	Interest Revenue	2018	\$48.45
	45-4071-27102	interest Nevenue	2017	\$28.70
			2016	\$26.32
			2015	\$31.32
			2014	\$0.73
			2013	\$0.17
			2012	\$0.10
			2011	\$0.31
			2008	\$0.03
			2007	\$0.02
			2005	\$0.05
			2002	\$0.11
			2001	\$0.03
	45-4071-27103	Refund Interest Revenue	2019	(\$18.98)
			Fund Total:	\$2,251.71
			District Total:	\$2,251.71
			Totals by Year: 2019	(\$18.98)
			2018	\$1,834.11
			2017	\$207.64
			2016	\$114.91
			2015	\$112.89
			2014	\$0.90
			2013	(\$0.81)
			2012	\$0.23
			2012	\$0.68
			2008	\$0.05
			2007	\$0.03
			2007	\$0.04
			2002	\$0.17
			2001	\$0.04
			1994	(\$0.19)
			1993	(\$0.05)



District	Fund	Account	Description	Ye	ear	Period Revenue
MAPLET	TON SCH	OOL DISTRICT 32				
	45-4032	MAPLETON SCHOOL DISTRICT 32				
		45-4032-27101	Revenue		018	\$1,068.05
					017	\$130.77
					016	\$68.19
					015	\$49.68
					014	\$0.11
					013	(\$0.62)
					012	\$0.08
					011	\$0.22
					800	\$0.02
					007	\$0.01
					005	\$0.02
					002	\$0.04
					001	\$0.01
					994	(\$0.18)
		45 4022 27402	Interest Devenue		993	(\$0.05)
		45-4032-27102	Interest Revenue		018 017	\$28.99 \$20.97
					016	\$20.97 \$20.25
					015	\$19.09
					014	\$0.44
					013	\$0.44
					012	\$0.07
					011	\$0.20
					008	\$0.02
					007	\$0.01
					005	\$0.03
					002	\$0.07
					001	\$0.02
		45-4032-27103	Refund Interest Revenue		019	(\$12.34)
				Fund To	otal:	\$1,394.28
				District To	otal:	\$1,394.28
				Totals by Year: 20	019	(\$12.34)
					018	\$1,097.04
					017	\$151.74
					016	\$88.44
					015	\$68.77
					014	\$0.55
					013	(\$0.51)
					012	\$0.15
						\$0.13
					011	\$0.42 \$0.04
					308	
					007	\$0.02
					005	\$0.05
					002	\$0.11
					001	\$0.03
					994	(\$0.18)
				19	993	(\$0.05)



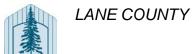
District	Fund	Account	Description		Year	Period Revenue
MARCO	LA SCHO	OL DISTRICT 79J				
	45-4079	MARCOLA SCHOOL DISTRICT 79J				
		45-4079-27101	Revenue		2018	\$1,579.46
					2017	\$190.87
					2016	\$100.42
					2015	\$93.22
					2014	\$0.15
					2013	(\$0.77)
					2012	\$0.10
					2011	\$0.27
					2008	\$0.02
					2007	\$0.01
					2005	\$0.02
					2002	\$0.04
					2001	\$0.01
					1994	(\$0.14)
		4E 4070 27402	Interest Devenue		1993	(\$0.04) \$42.86
		45-4079-27102	Interest Revenue		2018 2017	\$42.86 \$30.60
					2017	\$29.82
					2015	\$35.82
					2013	\$0.58
					2013	\$0.14
					2013	\$0.08
					2012	\$0.23
					2008	\$0.02
					2007	\$0.01
					2005	\$0.04
					2002	\$0.08
					2001	\$0.02
		45-4079-27103	Refund Interest Revenue		2019	(\$19.17)
				Fund	Total:	\$2,084.77
				District	Total:	\$2,084.77
				Totals by Year:	2019	(\$19.17)
				-	2018	\$1,622.32
					2017	\$221.47
					2016	\$130.24
					2015	\$129.04
					2014	\$0.73
					2013	(\$0.63)
					2012	\$0.18
						\$0.18 \$0.50
					2011	\$0.50 \$0.04
					2008	
					2007	\$0.02
					2005	\$0.06
					2002	\$0.12
					2001	\$0.03
					1994	(\$0.14)
					1993	(\$0.04)



District	Fund	Account	Description	Year	Period Revenue
MCKEN	ZIE SCHO	OOL DISTRICT 68			
	45-4068				
		45-4068-27101	Revenue	2018	\$2,281.63
				2017	\$277.06
				2016	\$209.03
				2015	\$195.67
				2014	\$0.44
				2013	(\$2.44)
				2012	\$0.32
				2011	\$0.86
				2008	\$0.05 \$0.04
				2007	\$0.04
				2005 2002	\$0.08 \$0.14
				2002	\$0.14
				1994	(\$0.37)
				1993	(\$0.11)
		45-4068-27102	Interest Revenue	2018	\$61.91
		45-4000-27 102	interest Nevenue	2017	\$44.45
				2016	\$62.10
				2015	\$75.18
				2014	\$1.79
				2013	\$0.43
				2012	\$0.24
				2011	\$0.73
				2008	\$0.07
				2007	\$0.05
				2005	\$0.12
				2002	\$0.26
				2001	\$0.06
		45-4068-27103	Refund Interest Revenue	2019	(\$38.06)
				Fund Total:	\$3,171.76
				District Total:	\$3,171.76
				Totals by Year: 2019	(\$38.06)
				2018	\$2,343.54
				2017	\$321.51
				2016	\$271.13
				2015	\$270.85
				2014	\$2.23
				2013	(\$2.01)
				2012	\$0.56
				2011	\$1.59
				2008	\$1.59 \$0.12
				2008	\$0.12 \$0.09
				2005	\$0.20 \$0.40
				2002	\$0.40
				2001	\$0.09
				1994	(\$0.37)
				1993	(\$0.11)



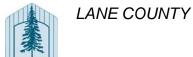
District	Fund	Account	Description		Year	Period Revenue
MONRO	E SCHOO	DL DISTRICT 1J				_
	45-4102	MONROE SCHOOL DISTRICT 1J				
		45-4102-27101	Revenue		2018	\$119.92
					2017	\$9.34
					2016	\$4.97
					2015	\$4.56
					2014	\$0.01
					2013	(\$0.07)
					2012	\$0.01
					2011	\$0.02
					1994	(\$0.01)
		45-4102-27102	Interest Revenue		2018	\$3.25
					2017	\$1.49
					2016	\$1.49
					2015	\$1.78
					2014	\$0.04
					2013	\$0.01
					2011	\$0.02
					2002	\$0.01
		45-4102-27103	Refund Interest Revenue		2019	(\$1.10)
				Fund	l Total:	\$145.74
				Distric	t Total:	\$145.74
				Totals by Year:	2019	(\$1.10)
					2018	\$123.17
					2017	\$10.83
					2016	\$6.46
					2015	\$6.34
					2014	\$0.05
					2013	(\$0.06)
					2012	\$0.01
					2011	\$0.04
					2002	\$0.04
					1994	(\$0.01)
					1994	(Φυ.υ1)



District	Fund	Account	Description	Year	Period Revenue
OAKRIE	GE SCH	OOL DISTRICT 76			
	45-4076	OAKRIDGE SCHOOL DISTRICT 76			
		45-4076-27101	Revenue	2018	\$1,937.20
				2017	\$239.45
				2016	\$126.99
				2015	\$116.76
				2014	\$0.24
				2013	(\$1.42)
				2012	\$0.19
				2011	\$0.48
				2008	\$0.04
				2007	\$0.02
				2005	\$0.05
				2002	\$0.09
				2001	\$0.02
				1994	(\$0.29)
		45 4076 27402	Interest Davenus	1993 2018	(\$0.09) \$52.56
		45-4076-27102	Interest Revenue	2017	\$38.40
				2017	\$36.40 \$37.71
				2015	\$44.88
				2013	\$1.03
				2013	\$0.26
				2012	\$0.20
				2012	\$0.42
				2008	\$0.04
				2007	\$0.03
				2005	\$0.08
				2002	\$0.17
				2001	\$0.04
		45-4076-27103	Refund Interest Revenue	2019	(\$25.34)
				Fund Total:	\$2,570.15
				District Total:	\$2,570.15
				Totals by Year: 2019	(\$25.34)
				2018	\$1,989.76
				2017	\$277.85
				2016	\$164.70
				2015	\$161.64
				2014	\$1.27
				2013	(\$1.16)
				2012	\$0.33
				2011	\$0.90 \$0.08
				2008	\$0.08
				2007	\$0.05
				2005	\$0.13
				2002	\$0.26
				2001	\$0.06
				1994	(\$0.29)
				1993	(\$0.09)



District	Fund	Account	Description	Yea	r Period Revenu	ue
PLEASA		SCHOOL DISTRICT 1				
	45-4001					
		45-4001-27101	Revenue	2018		
				2017		
				2016		
				2015		
				2014		
				2013		
				2012		
				2011		
				2008		
				2007		
				2005		
				2002		
				2001		
				1994		
		45-4001-27102	Interest Devenue	1993		
		45-4001-27102	Interest Revenue	2018 2017		
				2016		
				2015		
				2014		
				2013		
				2012		
				2012		
				2008		
				2007		
				2005		
				2002		
				200		
		45-4001-27103	Refund Interest Revenue	2019		
				Fund Tota	\$7,162.3	39
				District Tota	\$7,162.3	39
				Totals by Year: 2019	9 (\$68.	10)
				2018		
				2017		
				2016		
				2015		
				2014		
				2013		
				2012		
				2012		
				2008		
				2007		
				2005		
				2002		
				200		
				1994		
				1993	3 (\$0.	18)



District	Fund	Account	Description	Ye	ear	Period Revenue
SIUSLA	w scho	OL DISTRICT 97J				_
	45-4097	SIUSLAW SCHOOL DISTRICT 97J				
		45-4097-27101	Revenue	20	18	\$12,706.69
				20	17	\$1,563.19
				20	16	\$816.92
					15	\$757.83
					14	\$1.65
					13	(\$9.42)
					12	\$1.24
				20		\$3.46
					800	\$0.22
					07	\$0.14
					05	\$0.29
					02	\$0.48
				20		\$0.11
					94	(\$1.63)
		45 4007 07400			93	(\$0.49)
		45-4097-27102	Interest Revenue		18	\$344.82
					17	\$250.73
					16	\$242.64
					15	\$291.22
)14)13	\$6.92 \$1.68
					113	\$0.93
				20		\$2.98
					008	\$2.96 \$0.25
					07	\$0.23 \$0.17
					05	\$0.45
					02	\$0.91
				20		\$0.21
		45-4097-27103	Refund Interest Revenue		19	(\$165.50)
		10 1001 21 100	Tionalia ilitorocci tovoliao	Fund To	-	\$16,819.09
				District To		\$16,819.09
					19	(\$165.50)
				20	18	\$13,051.51
				20	17	\$1,813.92
				20	16	\$1,059.56
				20	15	\$1,049.05
				20	14	\$8.57
				20	13	(\$7.74)
				20	12	\$2.17
)11	\$6.44
					800	\$0.47
					07	\$0.31
					05	\$0.74
					002	\$1.39
				20		\$0.32
					94	(\$1.63)
					93	(\$0.49)
				19		(ψυ.+σ)



District	Fund	Account	Description	Υ	'ear	Period Revenue
SOUTH		HOOL DISTRICT 45J				
	45-4045					
		45-4045-27101	Revenue		018	\$12,414.63
					017	\$1,523.15
					016	\$831.57
					015	\$694.00
					014	\$1.47
					013	(\$8.80)
					012	\$1.11
					011	\$3.14
					800	\$0.22
					007	\$0.14
					005	\$0.29
					002	\$0.50
					001	\$0.11
					994	(\$1.43)
		45 4045 07400	Istana I Davis		993	(\$0.44)
		45-4045-27102	Interest Revenue		018	\$336.89
					017	\$244.29
					016	\$247.01
					015	\$266.70
					014	\$6.29
					013	\$1.56
					012	\$0.83
					011	\$2.70
					008	\$0.25 \$0.18
					007 005	\$0.16 \$0.46
					003	\$0.48 \$0.93
					001	\$0.93 \$0.21
		45-4045-27103	Refund Interest Revenue		019	(\$158.08)
				Fund To		\$16,409.88
				District To	otal:	\$16,409.88
				Totals by Year: 2	019	(\$158.08)
				-	018	\$12,751.52
					017	\$1,767.44
					016	\$1,078.58
					015	\$960.70
					014	\$7.76
					013	(\$7.24)
					012	\$1.94
					011	\$5.84
					008	\$0.47
					007	\$0.32
					005	\$0.75
					002	\$1.43
					001	\$0.32
					994	(\$1.43)
				1	993	(\$0.44)

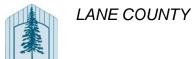
Page 1



District	Fund	Account	Description		Year	Period Revenue
SPRING	FIELD SC	CHOOL DISTRICT 19				
	45-4019	SPRINGFIELD SCHOOL DISTRICT 19				
		45-4019-27101	Revenue		2018	\$41,670.06
					2017	\$5,133.92
					2016	\$2,695.89
					2015	\$2,480.80
					2014	\$5.27
					2013	(\$29.13)
					2012	\$3.87
					2011	\$10.71
					2008	\$0.71
					2007	\$0.46
					2005	\$0.97
					2002	\$1.57
					2001	\$0.36
					1994	(\$6.24)
		4E 4040 27402	Interest Devenue		1993	(\$1.57) \$1,130.76
		45-4019-27102	Interest Revenue		2018 2017	\$1,130.76 \$823.41
					2017	\$800.76
					2015	\$953.32
					2013	\$22.28
					2013	\$5.18
					2013	\$2.89
					2012	\$9.22
					2008	\$0.84
					2007	\$0.58
					2005	\$1.49
					2002	\$2.97
					2001	\$0.70
		45-4019-27103	Refund Interest Revenue		2019	(\$538.41)
				Fund	d Total:	\$55,183.64
				Distric	t Total:	\$55,183.64
				Totals by Year:	2019	(\$538.41)
					2018	\$42,800.82
					2017	\$5,957.33
					2016	\$3,496.65
					2015	\$3,434.12
					2014	\$27.55
					2013	(\$23.95)
					2012	\$6.76
					2011	\$19.93
					2008	\$1.55
					2008	\$1.04
					2005	\$2.46
					2002	\$4.54
					2001	\$1.06
					1994	(\$6.24)
					1993	(\$1.57)



District	Fund	Account	Description		Year	Period Revenue
LANE C	OUNTY IV	ETROPOLITAN WW SER DISTICT				
	81-8101	LC METROPOLITAN WW SERVICE DI	STRICT			
		81-8101-27101	Revenue		2001	\$0.01
					1994	(\$0.60)
					1993	(\$0.15)
		81-8101-27102	Interest Revenue		2001	\$0.01
				Fund	Total:	(\$0.73)
				District	Total:	(\$0.73)
				Totals by Year:	2001	\$0.02
					1994	(\$0.60)
					1993	(\$0.15)



PORT OF SIUSLAW 75-0000 PORT OF SIUSLAW 75-0000-27101 Revenue 2018 2017 2016	\$401.92 \$49.21 \$25.99 \$24.28 \$0.05 (\$0.30) \$0.04 \$0.11
75-0000-27101 Revenue 2018 2017 2016	\$49.21 \$25.99 \$24.28 \$0.05 (\$0.30) \$0.04
2017 2016	\$49.21 \$25.99 \$24.28 \$0.05 (\$0.30) \$0.04
2016	\$25.99 \$24.28 \$0.05 (\$0.30) \$0.04
	\$24.28 \$0.05 (\$0.30) \$0.04
	\$0.05 (\$0.30) \$0.04
2015	(\$0.30) \$0.04
2014	\$0.04
2013	
2012	\$∩ 11
2011	
2008	\$0.01
2005	\$0.01
2002	\$0.02
1994	(\$0.04)
75-0000-27102 Interest Revenue 2018	(\$0.01) \$7.08
75-0000-27102 Interest Revenue 2016 2017	\$7.00 \$5.12
2017	\$5.12 \$5.03
2015	\$6.04
2014	\$0.16
2013	\$0.04
2012	\$0.02
2011	\$0.06
2005	\$0.01
2002	\$0.02
75-0000-27103 Refund Interest Revenue 2019	(\$5.27)
Fund Total:	\$519.60
District Total:	\$519.60
Totals by Year: 2019	(\$5.27)
2018	\$409.00
2017	\$54.33
2016	\$31.02
2015	\$30.32
2014	\$0.21
2013	(\$0.26)
2012	\$0.06
2011	\$0.17
2008	\$0.01
2005	\$0.02
2002	\$0.04
1994	(\$0.04)
1993	(\$0.01)

Page 1



District	Fund	Account	Description	,	Year	Period Revenue
WESTER	RN LANE	AMBULANCE DISTRICT				
	65-0000	WESTERN LANE AMBULANCE DISTR	RICT			
		65-0000-27101	Revenue	2	2018	\$1,937.48
				2	2017	\$236.53
				2	2016	\$124.35
					2015	\$116.55
					2014	\$0.26
					2013	(\$1.45)
					2012	\$0.19
					2011	\$0.39
					2008	\$0.02
					2007	\$0.01
					2005	\$0.02
					2002	\$0.03
					2001	\$0.01
					1994	(\$0.08)
					1993	(\$0.02)
		65-0000-27102	Interest Revenue		2018	\$34.07
					2017	\$24.57
					2016	\$23.94
					2015	\$29.02
					2014	\$0.76
					2013	\$0.17
					2012	\$0.09
					2011	\$0.22
					2008	\$0.02
					2007	\$0.01
					2005	\$0.03
					2002	\$0.04
					2001	\$0.01
		65-0000-27103	Refund Interest Revenue	2	2019	(\$25.33)
				Fund 1	Γotal:	\$2,501.91
				District 1	Γotal:	\$2,501.91
				Totals by Year: 2	2019	(\$25.33)
					2018	\$1,971.55
					2017	\$261.10
					2016	\$148.29
					2015	\$145.57
					2014	\$1.02
					2013	(\$1.28)
					2012	\$0.28
					2012	\$0.23 \$0.61
					2008	\$0.04
					2007	\$0.02
					2005	\$0.05
					2002	\$0.07
					2001	\$0.02
					1994	(\$0.08)
				•	1993	(\$0.02)
						



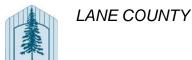
District	Fund	Account	Description	Year	Period Revenue
DEARBO	ORN ISLA	AND WATER CONTROL DISTRICT			
	68-9010	DEARBORN ISLAND WATER CONTR	OL DISTRICT		
		68-9010-27101	Revenue	2018	\$6.32
				2017	\$0.80
				2016	\$0.66
				2015	\$0.63
				2014	\$0.02
		68-9010-27102	Interest Revenue	2018	\$0.14
				2017	\$0.08
				2016	\$0.11
				2015	\$0.15
		68-9010-27103	Refund Interest Revenue	2019	(\$0.12)
			Fur	d Total:	\$8.79
			Distri	ct Total:	\$8.79
			Totals by Year:	2019	(\$0.12)
				2018	\$6.46
				2017	\$0.88
				2016	\$0.77
				2015	\$0.78
				2014	\$0.02



District	Fund	Account	Description		Year	Period Revenue
DEXTER	SANITA	RY DISTRICT				
	74-0000	DEXTER SANITARY DISTRICT				
		74-0000-27101	Revenue		2018	\$14.60
					2015	\$0.75
					2014	(\$0.01)
					2013	(\$0.01)
		74-0000-27102	Interest Revenue		2018	\$0.27
					2015	\$0.19
		74-0000-27103	Refund Interest Revenue		2019	(\$0.13)
				Fund	Total:	\$15.66
				District	Total:	\$15.66
			Т	otals by Year:	2019	(\$0.13)
					2018	\$14.87
					2015	\$0.94
					2014	(\$0.01)
					2013	(\$0.01)



District	Fund	Account	Description	Year	Period Revenue
FERTILI	E DISTRIC	CT IMPROVEMENT			
	68-6830	FERTILE DISTRICT IMPROVEMENT			
		68-6830-27101	Revenue	2018	\$2.02
				2017	\$0.24
				2016	\$0.11
				2015	\$0.14
		68-6830-27102	Interest Revenue	2018	\$0.02
				2017	\$0.02
				2016	\$0.01
				2015	\$0.02
		68-6830-27103	Refund Interest Revenue	2019	(\$0.01)
				Fund Total:	\$2.57
				District Total:	\$2.57
			Tota	ls by Year: 2019	(\$0.01)
				2018	\$2.04
				2017	\$0.26
				2016	\$0.12
				2015	\$0.16



District	Fund	Account	Description	Year	Period Revenue
M S PAR	K COMM	IUNITY RELATIONS PROGRAM			
	57-0000	M S PARK COMMUNITY RELATION	ONS FEE		
		57-0000-27101	Revenue	2018	\$59.65
				2017	\$7.22
				2016	\$3.86
				2015	\$4.31
				2014	\$0.00
				2013	(\$0.07)
				2012	\$0.01
				2011	\$0.02
				2002	\$0.01
		57-0000-27102	Interest Revenue	1994 2018	(\$0.01) \$1.02
		57-0000-27102	interest Revenue	2017	\$1.02 \$0.73
				2016	\$0.73 \$0.74
				2015	\$1.08
				2014	\$0.03
				2013	\$0.01
				2011	\$0.01
				2002	\$0.01
		57-0000-27103	Refund Interest Revenue	2019	(\$0.87)
				Fund Total:	\$77.76
				District Total:	\$77.76
				Totals by Year: 2019	(\$0.87)
				2018	\$60.67
				2017	\$7.95
				2016	\$4.60
				2015	\$5.39
				2014	\$0.03
				2013	(\$0.06)
				2012	\$0.01
				2011	\$0.03
				2002	\$0.02
				1994	(\$0.01)



District	Fund	Account	Description	Year	Period Revenue
NOTI LIC	HTING				
	64-0000	NOTI LIGHTING			
		64-0000-27101	Revenue	2018	\$0.47
				2016	\$0.06
				2015	\$0.08
				Fund Total:	\$0.61
				District Total:	\$0.61
				Totals by Year: 2018	\$0.47
				2016	\$0.06
				2015	\$0.08



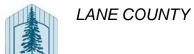
Fund Revenue Distribution For Period

From 06-01-2019 To 06-15-2019

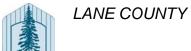
	District	Fund	Account	Description		Year	Period Revenue
S0-5006-27101 Revenue 2018 \$498.26 2016 \$30.55 2016 \$30.55 2015 \$21.01 \$0.05 2014 \$0.05 2013 \$21.01 \$0.04 \$0.05 2011 \$0.04 \$0.05 2011 \$0.04 \$0.05 \$0.01 \$0.06 \$0.01 \$0.07 \$0.01 \$0.07 \$0.01 \$0.07 \$0.01 \$0.07 \$0.01 \$0.07 \$0.01 \$0.07 \$0.01 \$0.07 \$0.01 \$0.08 \$0.01 \$0.05 \$0.01 \$0.05 \$0.01 \$0.00 \$0.01 \$0.00 \$0.01 \$0.00 \$0.01 \$0.00 \$0.	COBURG	G URBAN	I RENEWAL DISTRICT				
Section		50-5006	COBURG URBAN RENEWAL AGENC	′			
Substitute			50-5006-27101	Revenue		2018	\$498.26
2015 \$21.01 \$0.05 \$2.013 \$0.025 \$2.013 \$0.025 \$2.013 \$0.025 \$2.012 \$0.04 \$0.015 \$2.012 \$0.04 \$2.011 \$0.14 \$0.014 \$2.006 \$0.011 \$0.014 \$2.007 \$0.015 \$2.007 \$0.015 \$2.005 \$0.015 \$2.005 \$0.015 \$2.005 \$0.015 \$2.005 \$0.015 \$2.007 \$0.015 \$2.016 \$5.89 \$2.016 \$5.89 \$2.016 \$5.89 \$2.016 \$5.89 \$2.016 \$5.89 \$2.016 \$5.89 \$2.014 \$0.18 \$2.013 \$0.044 \$0.18 \$2.013 \$0.044 \$0.18 \$2.013 \$0.044 \$0.015 \$2.005 \$0.025						2017	\$59.39
2014 \$0.05 2013 \$(0.23) 2012 \$(0.04 2011 \$(0.04 2011 \$(0.04 2008 \$(0.01 2007 \$(0.01 2005 \$(0.0						2016	\$30.55
2013 \$0.04							
2012 \$0.04 2011 \$0.14 2008 \$0.01 2007 \$0.01 2005 \$0.01 2005 \$0.01 2005 \$0.01 2005 \$0.01 2005 \$0.01 2005 \$0.01 2006 \$0.01 2007 \$6.19 2016 \$5.89 2015 \$5.23 2014 \$0.18 2012 \$0.02 2011 \$0.08 2007 \$0.01 \$0.08 2007 \$0.01 \$0.08 2005 \$0.02							
Solid Soli							
Solid Soli						2012	
South Sout							
\$0.5006-27102 Interest Revenue 2018 \$8.78 \$8.78 \$2.015 \$6.19 \$2.016 \$5.89 \$2.015 \$5.23 \$2.014 \$0.18 \$2.013 \$0.04 \$2.015 \$5.23 \$2.014 \$0.18 \$2.015 \$5.23 \$2.014 \$0.18 \$2.015 \$0.02 \$2.015							
Interest Revenue 2018 \$8.78 2017 \$6.19 2016 \$5.89 2015 \$5.23 2014 \$0.18 2017 \$6.19 2016 \$5.23 2014 \$0.18 2013 \$0.04 2012 \$0.02 2011 \$0.08 2007 \$0.01 2005 \$0.02							
2017 \$6.19							
2016 \$5.89 2015 \$5.23 2014 \$0.18 2013 \$0.04 2012 \$0.02 2011 \$0.08 2007 \$0.01 2005 \$0.02 2011 \$0.08 2007 \$0.01 2005 \$0.02 2011 \$0.08 2007 \$0.01 2005 \$0.02 2011 \$0.08 2007 \$0.01 2015 \$630.22 \$0.02 \$0.02 \$0.02 \$0.02 \$0.02 \$0.02 \$0.02 \$0.03 \$0.03 \$0.04 \$0.05 \$0.			50-5006-27102	Interest Revenue			
2015 \$5.23 2014 \$0.18 2013 \$0.04 2012 \$0.02 2011 \$0.08 2007 \$0.01 2005 \$0.02 2011 \$630.22 2014 \$630.22 2015 \$630.22 \$0.02 \$0.02 \$0.02 \$0.02 \$0.02 \$0.02 \$0.02 \$0.03 \$0.04 \$0.05 \$0.02 \$0.05							
2014 \$0.18 2013 \$0.04 2012 \$0.02 2011 \$0.08 2007 \$0.01 2005 \$0.02 \$0.03 \$0.03 \$0.03 \$0.03 \$0.03 \$0.04 \$0.03 \$0.04 \$0.03 \$0.04 \$0.03 \$0.04 \$0.03 \$0.04 \$0.03 \$0.04 \$0.03 \$0.04 \$0.03 \$0.04 \$0.03 \$0.04 \$0.03 \$0.04 \$0.03 \$0.04 \$0.03 \$0.04 \$0.03 \$0.04 \$0.05 \$0.05 \$0.05 \$0.00 \$0							
2013 \$0.04 2012 \$0.02 2011 \$0.08 2007 \$0.01 2005 \$0.02 2015 \$0.02 \$0.03 \$0.01 \$0.02 \$0.06 \$0.01 \$0.02 \$0.06 \$0.01 \$0.02 \$0.06 \$0.01 \$0.02 \$0.06 \$0.01 \$0.02 \$0.06 \$0.01 \$0.02 \$0.06 \$0.01 \$0.02 \$0.06 \$0.01 \$0.02 \$0.06 \$0.01 \$0.02 \$0.06 \$0.01 \$0.02 \$0.06 \$0.01 \$0.02 \$0.06 \$0.01 \$0.02 \$0.06 \$0.01 \$0.02 \$0.06 \$0.01 \$0.02 \$0.06 \$0.01 \$0.02 \$0.06 \$0.01 \$0.02 \$0.06 \$0.01 \$0.02 \$0.06 \$0.01 \$0.02 \$0.06 \$0.01 \$0.02 \$0.00 \$0							
2012 \$0.02 2011 \$0.08 2007 \$0.01 \$0.05 \$0.02 \$0.05 \$0.02 \$0.05 \$0.02 \$0.05 \$0.02 \$0.05 \$0.02 \$0.02 \$0.05 \$0.02 \$0.02 \$0.05 \$0.02 \$0.02 \$0.05 \$0.02 \$0.05 \$0.02 \$0.05 \$0.02 \$0.05 \$0.02 \$0.05 \$0.02 \$0.05 \$0.02 \$0.05 \$0.02 \$0.05 \$0.02 \$0.05 \$0.02 \$0.06 \$0.01 \$0.02 \$0.06 \$0.01 \$0.02 \$0.06 \$0.01 \$0.02 \$0.06 \$0.01 \$0.02 \$0.06 \$0.01 \$0.02 \$0.06 \$0.01 \$0.02 \$0.06 \$0.01 \$0.02 \$0.06 \$0.01 \$0.02 \$0.06 \$0.01 \$0.02 \$0.06 \$0.01 \$0.02 \$0.06 \$0.01 \$0.02 \$0.06 \$0.01 \$0.02 \$0.06 \$0.01 \$0.02 \$0.06 \$0.01 \$0.02 \$0.06 \$0.01 \$0.02 \$0.06 \$0.01 \$0.02 \$0.06 \$0.01 \$0.02 \$0.06 \$0.01 \$0.02 \$0.00							
Solution							
So-5006-27103 Refund Interest Revenue So-5006-27103 Refund Interest Revenue So-5006-27103 So-5006-27103 So-5006-27103 So-5006-27103 So-5006-27103 So-5006-27103 So-5006-27103 So-5006-27103 So-5008-27103 So-5008-							
So-5006-27103 Refund Interest Revenue So-5006-27103 Refund Interest Revenue So-5006-27103 So-5006-27103 So-5006-27103 So-5006-27103 So-5006-27103 So-5008-2016 So-5008-2017 So-5008-2016 So-50							
So-5006-27103 Refund Interest Revenue 2019 (\$5.46)							
Fund Total: \$630.22 District Total: \$630.22 Totals by Year: 2019 (\$5.46) 2018 \$507.04 2017 \$65.58 2016 \$36.44 2015 \$26.24 2014 \$0.23 2013 (\$0.19) 2012 \$0.06 2011 \$0.22 2008 \$0.01 2007 \$0.02							
Totals by Year: 2019 (\$5.46)			50-5006-27103	Refund Interest Revenue		2019	(\$5.46)
Totals by Year: 2019 (\$5.46) 2018 \$507.04 2017 \$65.58 2016 \$36.44 2015 \$26.24 2014 \$0.23 2013 (\$0.19) 2012 \$0.06 2011 \$0.22 2008 \$0.01 2007 \$0.02					Fund	l Total:	\$630.22
2018 \$507.04 2017 \$65.58 2016 \$36.44 2015 \$26.24 2014 \$0.23 2013 (\$0.19) 2012 \$0.06 2011 \$0.22 2008 \$0.01 2007 \$0.02					Distric	t Total:	\$630.22
2017 \$65.58 2016 \$36.44 2015 \$26.24 2014 \$0.23 2013 (\$0.19) 2012 \$0.06 2011 \$0.22 2008 \$0.01 2007 \$0.02					Totals by Year:	2019	(\$5.46)
2016 \$36.44 2015 \$26.24 2014 \$0.23 2013 (\$0.19) 2012 \$0.06 2011 \$0.22 2008 \$0.01 2007 \$0.02						2018	\$507.04
2015 \$26.24 2014 \$0.23 2013 (\$0.19) 2012 \$0.06 2011 \$0.22 2008 \$0.01 2007 \$0.02						2017	\$65.58
2014 \$0.23 2013 (\$0.19) 2012 \$0.06 2011 \$0.22 2008 \$0.01 2007 \$0.02						2016	\$36.44
2013 (\$0.19) 2012 \$0.06 2011 \$0.22 2008 \$0.01 2007 \$0.02						2015	\$26.24
2013 (\$0.19) 2012 \$0.06 2011 \$0.22 2008 \$0.01 2007 \$0.02						2014	\$0.23
2012 \$0.06 2011 \$0.22 2008 \$0.01 2007 \$0.02							
2011 \$0.22 2008 \$0.01 2007 \$0.02							
2008 \$0.01 2007 \$0.02							
2007 \$0.02							
DU.U.S						2005	\$0.03



District Fu	nd Account	Description	Year	Period Revenue
COTTAGE G	ROVE URBAN RENEWAL			
50-	5011 COTTAGE GROVE URE	BAN RENEWAL		
	50-5011-27101	Revenue	2002	\$0.05
			2001	\$0.01
	50-5011-27102	Interest Revenue	2002	\$0.06
			2001	\$0.01
			Fund Total:	\$0.13
			District Total:	\$0.13
			Totals by Year: 2002	\$0.11
			2001	\$0.02



District	Fund	Account	Description		Year	Period Revenue
EUGENE	URBAN	I RENEWAL DOWNTOWN				
	50-5031	I EUGENE URBAN RENEWAL DOWNT	OWN			
		50-5031-27101	Revenue		2018	\$3,202.09
					2017	\$352.39
					2016	\$190.46
					2015	\$174.18
					2014	\$0.34
					2013	(\$2.10)
					2012	\$0.27
					2011	\$0.80
					2008	\$0.05
					2007	\$0.04
					2005	\$0.08
					2002	\$0.21
					2001	\$0.04
					1994	(\$0.59)
					1993	(\$0.15)
		50-5031-27102	Interest Revenue		2018	\$56.30
					2017	\$36.62
					2016	\$36.66
					2015	\$43.38
					2014	\$1.11
					2013	\$0.25
					2012	\$0.13
					2011	\$0.44
					2008	\$0.04
					2007	\$0.03
					2005	\$0.09
					2002	\$0.26
		50 5004 07400	Defend Heterret Deve		2001	\$0.05
		50-5031-27103	Refund Interest Revenue		2019	(\$38.58)
					d Total:	\$4,054.89
				Distric	t Total:	\$4,054.89
				Totals by Year:	2019	(\$38.58)
					2018	\$3,258.39
					2017	\$389.01
					2016	\$227.12
					2015	\$217.56
					2014	\$1.45
					2013	(\$1.85)
					2012	\$0.40
					2011	\$1.24
					2008	\$0.09
					2007	\$0.07
					2007	\$0.07 \$0.17
					2003	\$0.17 \$0.47
					2001	\$0.09
					1994	(\$0.59)
					1993	(\$0.15)



District	Fund	Account	Description	Year	Period Revenue
EUGENI		I RENEWAL RIVERFRONT			
	50-5033				
		50-5033-27101	Revenue	2018	\$2,970.24
				2017	\$360.53
				2016	\$177.65
				2015	\$131.11
				2014	\$0.22
				2013	(\$1.40)
				2012 2011	\$0.14 \$0.37
					\$0.37 \$0.02
				2008 2007	\$0.02 \$0.01
				2007	\$0.01
				2003	\$0.02 \$0.04
				2002	\$0.04
				1994	(\$0.15)
				1993	(\$0.03)
		50-5033-27102	Interest Revenue	2018	\$52.24
		00 0000 21 102	merest revende	2017	\$37.48
				2016	\$34.23
				2015	\$32.64
				2014	\$0.74
				2013	\$0.16
				2012	\$0.07
				2011	\$0.21
				2008	\$0.02
				2007	\$0.01
				2005	\$0.03
				2002	\$0.05
				2001	\$0.01
		50-5033-27103	Refund Interest Revenue	2019	(\$32.51)
				Fund Total:	\$3,764.16
				District Total:	\$3,764.16
				Totals by Year: 2019	(\$32.51)
				2018	\$3,022.48
				2017	\$398.01
				2016	\$211.88
				2015	\$163.75
				2014	\$0.96
				2013	(\$1.24)
				2012	\$0.21
				2011	\$0.58 \$0.04
				2008	\$0.04
				2007	\$0.02
				2005	\$0.05
				2002	\$0.09
				2001	\$0.02
				1994	(\$0.15)
				1993	(\$0.03)



District	Fund	Account	Description	Year	Period Revenue
SPRING	FIELD E	CONOMIC DEVELOPMENT AGENCY			_
	50-5056	SPRINGFIELD DOWNTOWN URBAN I	RENEWAL		
		50-5056-27101	Revenue	2018	\$966.82
				2017	\$84.32
				2016	\$34.08
				2015	\$29.18
				2014	\$0.07
				2013	(\$0.30)
				2012	\$0.02
				2011	\$0.07
		50-5056-27102	Interest Revenue	2018	\$17.01
				2017	\$8.76
				2016	\$6.58
				2015	\$7.27
				2014	\$0.24
				2013	\$0.04
				2012	\$0.01
				2011	\$0.05
		50-5056-27103	Refund Interest Revenue	2019	(\$8.01)
				Fund Total:	\$1,146.21
	50-5057	GLENWOOD URBAN RENEWAL			
		50-5057-27101	Revenue	2018	\$1,295.58
				2017	\$144.04
				2016	\$79.13
				2015	\$72.21
				2014	\$0.15
				2013	(\$0.80)
				2012	\$0.10
				2011	\$0.13
				2008	\$0.01
				2007	\$0.01
		50-5057-27102	Interest Revenue	2018	\$22.77
				2017	\$14.99
				2016	\$15.26
				2015	\$17.99
				2014	\$0.47
				2013	\$0.10
				2012	\$0.06
				2011	\$0.07
				2007	\$0.01
		50-5057-27103	Refund Interest Revenue	2019	(\$15.73)
				Fund Total:	\$1,646.55



Fund Revenue Distribution For Period From 06-01-2019 To 06-15-2019

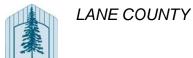
District	Fund	Account	Description	Year	Period Revenue
				District Total:	\$2,792.76
				Totals by Year: 2019	(\$23.74)
				2018	\$2,302.18
				2017	\$252.11
				2016	\$135.05
				2015	\$126.65
				2014	\$0.93
				2013	(\$0.96)
				2012	\$0.19
				2011	\$0.32
				2008	\$0.01

2007

\$0.02



District	Fund	Account	Description		Year	Period Revenue
URBAN	RENEWA	AL AGENCY OF CITY OF FLORENCE				
	50-5043	FLORENCE URBAN RENEWAL				
		50-5043-27101	Revenue		2018	\$652.97
					2017	\$70.84
					2016	\$31.86
					2015	\$27.88
					2014	\$0.05
					2013	(\$0.32)
					2012	\$0.03
					2011	\$0.13
					2008	\$0.01
		50-5043-27102	Interest Revenue		2018	\$11.50
					2017	\$7.36
					2016	\$6.13
					2015	\$6.96
					2014	\$0.19
					2013	\$0.04
					2012	\$0.02
					2011	\$0.07
		50-5043-27103	Refund Interest Revenue		2019	(\$6.79)
				Fund	d Total:	\$808.93
				Distric	t Total:	\$808.93
				Totals by Year:	2019	(\$6.79)
					2018	\$664.47
					2017	\$78.20
					2016	\$37.99
					2015	\$34.84
					2014	\$0.24
					2013	(\$0.28)
					2012	\$0.05
					2011	\$0.20
					2008	\$0.01



District	Fund	Account	Description		Year	Period Revenue
VENETA	URBAN	RENEWAL AGENCY				
	50-5061	VENETA URBAN RENEWAL AGENCY				
		50-5061-27101	Revenue		2018	\$912.81
					2017	\$108.57
					2016	\$58.27
					2015	\$57.89
					2014	\$0.14
					2013	(\$0.73)
					2012	\$0.10
					2011	\$0.27
					2008	\$0.02
					2007	\$0.01
					2005	\$0.02
					2002	\$0.04
					2001	\$0.01
		50 5004 07400			1994	(\$0.02)
		50-5061-27102	Interest Revenue		2018	\$16.06
					2017	\$11.29
					2016	\$11.21
					2015	\$14.41 \$0.40
					2014 2013	\$0.40 \$0.09
					2013	\$0.09 \$0.04
					2012	\$0.04 \$0.15
					2008	\$0.02
					2007	\$0.01
					2005	\$0.02
					2002	\$0.04
					2001	\$0.01
		50-5061-27103	Refund Interest Revenue		2019	(\$12.25)
				Fund	H Total:	\$1,178.90
				Distric	t Total:	\$1,178.90
				Totals by Year:	2019	(\$12.25)
					2018	\$928.87
					2017	\$119.86
					2016	\$69.48
					2015	\$72.30
					2014	\$0.54
					2013	(\$0.64)
					2012	\$0.14
					2011	\$0.42
					2008	\$0.04
					2007	\$0.02
					2005	\$0.04
					2002	\$0.08
					2002	\$0.02
					1994	(\$0.02)
					1004	(ψ0.02)



District	Fund	Account	Description	Year	Period Revenue				
CRESW	CRESWELL WATER CONTROL DISTRICT								
	67-6707	7 CRESWEL	L WATER CONTROL DISTRICT						
		67-6707-271	01 Revenue	2018	\$1.14				
				2017	\$0.15				
				2016	\$0.06				
				2015	\$0.08				
			Fund	Total:	\$1.43				
			District	Total:	\$1.43				
			Totals by Year:	2018	\$1.14				
				2017	\$0.15				
				2016	\$0.06				
				2015	\$0.08				



Fund Revenue Distribution For Period

From 06-01-2019 To 06-15-2019

District	Fund	Account	Description		Year	Period Revenue
JUNCTI	ON CITY	WATER CONTROL-SPECIAL				
	68-6836	JUNCTION CITY WATER CONTROL -	SPECIAL DISTRICT			
		68-6836-27101	Revenue		2018	\$48.25
					2017	\$5.82
					2016	\$3.08
					2015	\$2.94
					2014	(\$0.01)
					2013	(\$0.02)
					2011	\$0.01
		68-6836-27102	Interest Revenue		2018	\$0.85
					2017	\$0.61
					2016	\$0.60
					2015	\$0.74
					2014	\$0.01
		68-6836-27103	Refund Interest Revenue		2019	(\$0.60)
				Fund	l Total:	\$62.28
				Distric	t Total:	\$62.28
				Totals by Year:	2019	(\$0.60)
					2018	\$49.10
					2017	\$6.43
					2016	\$3.68
					2015	\$3.68
					2014	\$0.00
					2013	(\$0.02)
					2011	\$0.01



District	Fund	Account	Description		Year	Period Revenue
RIVER R	OAD WA	TER CONTROL SUBDISTRICT 1				
	68-6845	RIVER ROAD WATER CONTROL SUE	BDISTRICT 1			
		68-6845-27101	Revenue		2018	\$16.74
					2017	\$2.09
					2016	\$1.08
					2015	\$1.01
					2014	\$0.01
					2013	(\$0.01)
		68-6845-27102	Interest Revenue		2018	\$0.29
					2017	\$0.22
					2016	\$0.22
					2015	\$0.24
		68-6845-27103	Refund Interest Revenue		2019	(\$0.21)
				Fund	l Total:	\$21.68
				District	Total:	\$21.68
			Total	s by Year:	2019	(\$0.21)
					2018	\$17.03
					2017	\$2.31
					2016	\$1.30
					2015	\$1.25
					2014	\$0.01
					2013	(\$0.01)



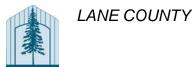
District	Fund	Account	Description		Year	Period Revenue
BLUE R	VER WA	TER DISTRICT				
	67-6705	BLUE RIVER WATER DISTRICT				
		67-6705-27101	Revenue		2018	\$28.84
					2017	\$3.27
					2016	\$1.71
					2015	\$1.60
					2014	\$0.00
					2013	(\$0.02)
					2011	\$0.01
		67-6705-27102	Interest Revenue		2018	\$0.50
					2017	\$0.33
					2016	\$0.33
					2015	\$0.39
					2014	\$0.01
		67-6705-27103	Refund Interest Revenue		2019	(\$0.36)
				Fund	l Total:	\$36.61
				District	Total:	\$36.61
				Totals by Year:	2019	(\$0.36)
					2018	\$29.34
					2017	\$3.60
					2016	\$2.04
					2015	\$1.99
					2014	\$0.01
					2013	(\$0.02)
					2011	\$0.01



District	Fund	Account	Description		Year	Period Revenue
GLENW	OOD WA	TER DISTRICT				
	67-6710	GLENWOOD WATER DISTRICT				
		67-6710-27101	Revenue		2018	\$231.13
					2017	\$29.24
					2016	\$15.95
					2015	\$15.46
					2014	\$0.02
					2013	(\$0.22)
					2012	\$0.02
					2011	\$0.07
					2008	\$0.01
					2005	\$0.01
					2002	\$0.01
					1994	(\$0.05)
					1993	(\$0.01)
		67-6710-27102	Interest Revenue		2018	\$4.06
					2017	\$3.04
					2016	\$3.07
					2015	\$3.85
					2014	\$0.10
					2013	\$0.02
					2012	\$0.01
					2011	\$0.05
					2005	\$0.01
					2002	\$0.01
		07 0740 07400	B (11 (15		2001	\$0.01
		67-6710-27103	Refund Interest Revenue		2019	(\$3.27)
				Fund	d Total:	\$302.60
				Distric	t Total:	\$302.60
				Totals by Year:	2019	(\$3.27)
					2018	\$235.19
					2017	\$32.28
					2016	\$19.02
					2015	\$19.31
					2014	\$0.12
					2013	(\$0.20)
					2012	\$0.03
					2011	\$0.12
					2008	\$0.01
					2005	\$0.01
					2002	\$0.02 \$0.01
					2001	\$0.01
					1994	(\$0.05)
					1993	(\$0.01)



District	Fund	Account	Description		Year	Period Revenue
HECETA	WATER	PUD				
	67-6715	HECETA WATER PUD				
		67-6715-27101	Revenue		2015	\$7.50
					2014	\$0.00
					2013	(\$0.10)
					2012	\$0.01
					2011	\$0.04
					1994	(\$0.03)
					1993	(\$0.01)
		67-6715-27102	Interest Revenue		2015	\$1.86
					2014	\$0.04
					2013	\$0.01
					2012	\$0.01
					2011	\$0.02
					2002	\$0.01
		67-6715-27103	Refund Interest Revenue		2019	(\$0.81)
				Fund	l Total:	\$8.55
				Distric	t Total:	\$8.55
				Totals by Year:	2019	(\$0.81)
					2015	\$9.36
					2014	\$0.04
					2013	(\$0.09)
					2012	\$0.02
					2011	\$0.06
					2002	\$0.01
					1994	(\$0.03)
					1993	(\$0.01)



Run: 6/18/2019 8:02:18 AM

Fund Revenue Distribution For Period From 06-01-2019 To 06-15-2019

District	Fund	Account	Description		Year	Period Revenue
JUNCTIO	ON CITY	WATER CONTROL DISTRICT				
	68-6835	JUNCTION CITY WATER CONTROL D	DISTRICT			
		68-6835-27101	Revenue		2018	\$346.86
					2017	\$42.05
					2016	\$20.90
					2015	\$19.45
					2014	\$0.06
					2013	(\$0.21)
					2012	\$0.02
					2011	\$0.08
					2008	\$0.01
					2005	\$0.01
					2002	\$0.02
					1994	(\$0.05)
		C0 C025 27402	Interest Davisson		1993	(\$0.01)
		68-6835-27102	Interest Revenue		2018 2017	\$6.10 \$4.37
					2017	\$4.03
					2015	\$4.03 \$4.84
					2013	\$0.11
					2013	\$0.02
					2012	\$0.01
					2011	\$0.05
					2005	\$0.01
					2002	\$0.02
		68-6835-27103	Refund Interest Revenue		2019	(\$4.26)
				Fund	I Total:	\$444.49
				District	t Total:	\$444.49
				Totals by Year:	2019	(\$4.26)
					2018	\$352.96
					2017	\$46.42
					2016	\$24.93
					2015	\$24.29
					2014	\$0.17
					2013	(\$0.19)
					2012	\$0.03
					2011	\$0.13
					2008	\$0.01
					2005	\$0.02
					2002	\$0.04
					1994	(\$0.05)
					1993	(\$0.01)

Page 1



District	Fund	Account	Description	Year	Period Revenue
MARCO	LA WATE	R DISTRICT			
	67-6725	MARCOLA WATER DISTRICT			
		67-6725-27101	Revenue	2018	\$15.19
				2017	\$1.80
				2016	\$0.92
				2015	\$0.85
				2014	\$0.01
				2013	(\$0.01)
		67-6725-27102	Interest Revenue	2018	\$0.27
				2017	\$0.19
				2016	\$0.18
				2015	\$0.21
		67-6725-27103	Refund Interest Revenue	2019	(\$0.19)
			F	und Total:	\$19.42
			Dis	trict Total:	\$19.42
			Totals by Yea	ar: 2019	(\$0.19)
				2018	\$15.46
				2017	\$1.99
				2016	\$1.10
				2015	\$1.06
				2014	\$0.01
				2013	(\$0.01)



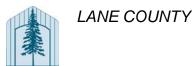
District	Fund	Account	Description	Year	Period Revenue
MCKEN	ZIE PALI	SADES WATER SUPPLY CORP			
	67-6727	7 MCKENZIE PALISADES WA	TER SUPPLY CORP		
		67-6727-27101	Revenue	2018	\$8.02
				2017	\$0.98
				2016	\$0.52
				2015	\$0.48
		67-6727-27102	Interest Revenue	2018	\$0.14
				2017	\$0.09
				2016	\$0.10
				2015	\$0.13
		67-6727-27103	Refund Interest Revenue	2019	(\$0.10)
				Fund Total:	\$10.36
				District Total:	\$10.36
				Totals by Year: 2019	(\$0.10)
				2018	\$8.16
				2017	\$1.07
				2016	\$0.62
				2015	\$0.61



District	Fund	Account	Description	Y	/ear	Period Revenue
RAINBO	W WATE	R & FIRE DISTRICT				
	67-6735	RAINBOW WATER & FIRE DISTRICT				
		67-6735-27101	Revenue		2018	\$1,846.02
					2017	\$230.36
					2016	\$123.13
					2015	\$116.94
					2014	\$0.22
					2013	(\$1.41)
					2012	\$0.18
					2011	\$0.50
					2008	\$0.03
					2007	\$0.02
					2005	\$0.05
					2002	\$0.07
					2001	\$0.02
					994	(\$0.16)
					993	(\$0.03)
		67-6735-27102	Interest Revenue		2018	\$32.48
					2017	\$23.94
					2016	\$23.69
					2015	\$29.13
					2014	\$0.73
					2013	\$0.16
					2012	\$0.09
					2011	\$0.28
					2008	\$0.02 \$0.02
					2007 2005	\$0.02 \$0.04
					2003	\$0.04
					2002	\$0.08
		67-6735-27103	Refund Interest Revenue		2019	(\$24.77)
		07-0733-27 103	Neiulia lillelest Nevellae			
				Fund T		\$2,401.85
				District T	otal:	\$2,401.85
				Totals by Year: 2	2019	(\$24.77)
				2	2018	\$1,878.50
				2	2017	\$254.30
				2	2016	\$146.82
				2	2015	\$146.07
				2	2014	\$0.95
					2013	(\$1.25)
					2012	\$0.27
					2011	\$0.78
					2008	\$0.05
					2007	\$0.04
					2005	\$0.09
					2002	\$0.15
					2002	\$0.04
					994	(\$0.16)
				1	993	(\$0.03)



District	Fund	Account	Description	Year	Period Revenue
RIVER F	ROAD WA	TER DISTRICT			
	67-6740	RIVER ROAD WATER DISTRICT			
		67-6740-27101	Revenue	2018	\$1,269.49
				2017	\$154.50
				2016	\$81.85
				2015	\$76.73
				2014	\$0.14
				2013	(\$0.98)
				2012	\$0.12
				2011	\$0.35
				2008	\$0.02
				2007	\$0.02
				2005	\$0.03
				2002	\$0.06
				2001	\$0.01
				1994	(\$0.20)
		67-6740-27102	Interest Davenus	1993	(\$0.05)
		67-6740-27102	Interest Revenue	2018 2017	\$22.31 \$16.06
				2016	\$15.75
				2015	\$15.75 \$19.10
				2014	\$0.49
				2013	\$0.49
				2012	\$0.06
				2011	\$0.19
				2008	\$0.02
				2007	\$0.01
				2005	\$0.03
				2002	\$0.07
				2001	\$0.02
		67-6740-27103	Refund Interest Revenue	2019	(\$16.64)
				Fund Total:	\$1,639.67
				District Total:	\$1,639.67
				Totals by Year: 2019	(\$16.64)
				2018	\$1,291.80
				2017	\$170.56
				2016	\$97.60
				2015	\$95.83
				2014	\$0.63
				2013	(\$0.87)
				2012	\$0.18
				2012	\$0.54
				2008	\$0.04 \$0.04
				2007	\$0.04
				2005	\$0.06 \$0.43
				2002	\$0.13
				2001	\$0.03
				1994	(\$0.20)
				1993	(\$0.05)



District	Fund	Account	Description		Year	Period Revenue
SHANGI	RI LA WA	TER DISTRICT				_
	67-6900	SHANGRI LA WATER DISTRICT				
		67-6900-27101	Revenue		2018	\$67.93
					2017	\$8.33
					2016	\$4.38
					2015	\$4.13
					2014	\$0.00
					2013	(\$0.06)
					2012	\$0.01
					2011	\$0.02
		67-6900-27102	Interest Revenue		2018	\$1.19
					2017	\$0.87
					2016	\$0.84
					2015	\$1.04
					2014	\$0.03
					2013	\$0.01
		67 6000 07400	Refund Interest Revenue		2011	\$0.01
		67-6900-27103	Refund Interest Revenue		2019	(\$0.90)
				Fund	l Total:	\$87.83
				Distric	t Total:	\$87.83
				Totals by Year:	2019	(\$0.90)
					2018	\$69.12
					2017	\$9.20
					2016	\$5.22
					2015	\$5.17
					2014	\$0.03
					2013	(\$0.05)
					2012	\$0.01
					2011	\$0.03
			Į.			•



OKEGON					
District	Fund	Account	Description	Year	Period Revenue
				Report Total:	\$855,211.75
				Totals by Year: 2019	(\$64,814.77)
				2018	\$699,969.49
				2017	\$98,710.59
				2016	\$59,958.27
				2015	\$60,578.08
				2014	\$560.52
				2013	(\$360.57)
				2012	\$122.09
				2011	\$363.05
				2008	\$30.00
				2007	\$20.00
				2005	\$50.00
				2002	\$104.73
				2001	\$20.27

(End of Report)

1994

1993

(\$82.09)

(\$17.91)